


SPLIT SYSTEM AIR CONDITIONERS

WH SERIES

Come home to comfort with LG



Come Home To Comfort with LG air conditioners

LG makes life good by connecting with the real needs and desires of our customers and innovating around them. We passionately believe in improving the day-to-day lives of Australians via forward-thinking technological advancement.

Why LG Air Conditioning

Designed for the way you live, our air conditioners are available in a wide range of styles - so you can create a space that's cool, comfortable and stylish.

LG air conditioners have received numerous CHOICE awards for product quality over the last few years, and to give you further peace of mind, we also provide a 10 year compressor parts warranty, so comfort will be with you for years to come.

With LG Split System air conditioning products, you'll also enjoy benefits such as:

- Embedded Wi-Fi so that you can control your unit with your Smartphone, even when you're not at home*.
- Active Energy Control to help reduce your energy consumption.
- Plasmaster™ Ioniser Filtration to help minimise harmful bacteria and particles, so you can breathe easier.

For ease of installation, energy efficiency and quiet performance, LG air conditioning systems are the smart choice.









WH24SL-18

WH30SR-18

^{*}Feature can be accessed using LG SmartThinQ App on Android (v 4.1 or later) iOS (v iOS9 or later) smartphone. Internet connection required.







MODEL LINE-UP

WH Series

Built-In Wi-Fi

R32 REFRIGERANT





WH09SK-18

Indoor: WH09SKN-18 Outdoor: WH09SKNU-18

Cooling: ★★★★★ Heating: ★★★★★



WH24SL-18

Indoor: WH24SLN-18 Outdoor: WH24SLU-18

Cooling: ★★★ Heating: ★★★



WH12SK-18

Indoor: WH12SKN-18 Outdoor: WH12SKNU-18

Cooling: ★★★ Heating: ★★★★

WH30SR-18

Indoor: WH30SRN-18 Outdoor: WH30SRU-18

Cooling: ★★★ Heating: ★★★



WH18SL-19

Indoor : WH18SLN-19 Outdoor : WH18SLU-19

Cooling: ★★★↑ Heating: ★★★

WH34SR-18

Indoor: WH34SRN-18 Outdoor: WH34SRU-18

Cooling: ★★↑ Heating: ★★★

SMART



Embedded Wi-Fi

Come home to comfort

Built-in Wi-Fi Smart Control

The LG Smart ThinQ App lets you access and control your air conditioner with your smartphone* even when you're not at home.



^{*}Feature can be accessed using LG Smart ThinQ app on Android or IOS smartphones. Internet connection required.







Smart Diagnosis

Smart Diagnosis provides usage tips and useful information based on your product usage patterns. If you experience a problem while using the product, we will help you to troubleshoot it using the Smart Diagnosis results.





ENERGY EFFICIENCY



Energy Display & Monitoring

View your real time energy usage

A simple push of the remote control button allows you to conveniently view current energy usage on your air conditioner's LCD panel, keeping you informed and helping to reduce energy consumption.





Benefit

Normal Mode

Current Temperature Setting







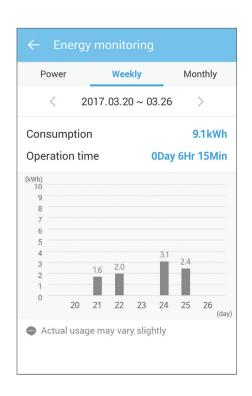
Electric PowerDisplays Current Energy Use





Energy Monitoring

You can also view your weekly or monthly energy usage on the Smart ThinQ app.





Active Energy Control 4 - Step


Take tighter control of your energy usage

Active energy control allows the user to adjust the energy levels to improve cooling efficiency and reduce power consumption.

How It Works


Normal. 100% energy usage

Many people and high-activity level




Step 2. 60% energy usage

Fewer people and low-activity levels.



Step 1. 80% energy usage

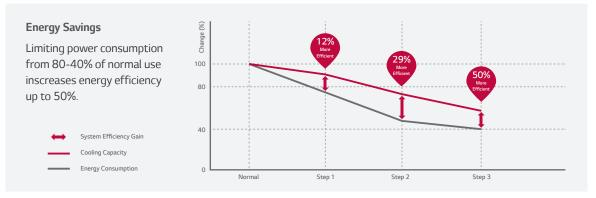
Few people and moderate-activity levels.



Step 3. 40% energy usage

Fewest people with no activity.





^{*} Test Conditions: Temperature. (Indoor Temperature: 27°C DB / 19°C WB, Outdoor Temperature: 35°C), Air Conditioner model WH24.

CLEAN, PURIFIED AIR



Plasmaster Ionizer**LUS

Breathe easier with improved air quality

Plasmaster Ioniser Plus & Auto Cleaning

The Plasmaster Ioniser generates over 3 million plasma ions which filtrate the air in the indoor environment and inside the air conditioning unit itself. The Auto Cleaning function helps to minimise the formation of mould and bacteria on the heat exchanger.

Filtration and Deodorisation





Auto Cleaning dries the coil helping to minimise bacteria, mould and odours that can otherwise accumulate in an indoor unit.





Prevention





Odour Minimised

Mould Minimised


CORE TECHNOLOGY



Smart Inverter Compressor

Precise temperature control

The Compressor speed of the LG Smart Inverter Compressor $^{\text{TM}}$ is constantly adjusted and varied to maintain the desired temperature with less fluctuation than a non-inverter compressor.



R32 Refrigerant

Highly efficient & reduced global warming potential

R32 is a highly efficient refrigerant with a lower global warming potential as compared to R410A, a commonly found refrigerant in residential air conditioners.

Reducing Global Warming Potential

The quantity of R32 refrigerant required is appreciably lower compared to the R410A refrigerant. Consequently, this results in decreasing the potential of global warming.

	R410A	R32
GWP (Global Warming Potential)	2088	675

QUIET & COMFORTABLE



Sleep easy

LG air conditioners operate at low sound levels, thanks to LG's unique skew fan and Smart Inverter CompressorTM which reduces unnecessary noise and allow for smooth operation.

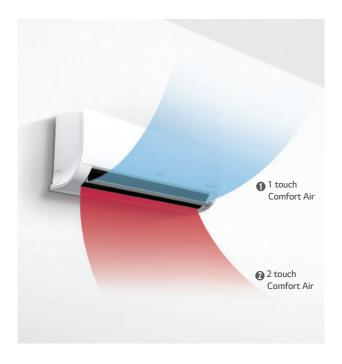




QUIET & COMFORTABLE



This option conveniently sets an ACs louvers to a preset position so that outflowing air is directed away from a room's occupants.



Scene 1: Inclines to a maximum 70° angle. Sets vane angle to highest position : Optimised for gentle airflow cooling.

Indoor Unit Display

Smart Inverter





Scene 2: Declines to a maximum 0° angle. Sets vane angle to lowest position : Optimised for gentle airflow heating.



Remote Controller Display



DURABILITY



10-Year Inverter Compressor Warranty

Smart Inverter Compressor™

The LG Smart Inverter Compressor^{\mathbf{M}} is designed to cope with high temperatures, so great for those hot Australian conditions. With the 10 year compressor parts warranty, you have the peace of mind that you can come home to comfort for years to come.





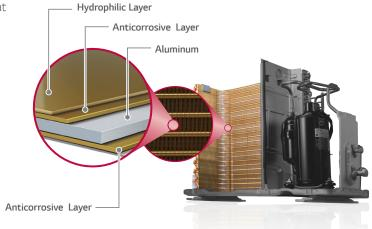
Gold Fin™

The Gold Fin^TM coating helps protect the surface of the heat exchanger from corrosion.

How It Works

Crosscut View of Heat Exchanger

The gold-coloured special coating on the fin of the heat exchanger helps prevent corrosion, extending the life of the unit.



OVERVIEW



		Model		WH09SK-18	WH12SK-18	WH18SL-19	WH24SL-18	WH30SR-18	WH34SR-18
		Cool kW		2.5	3.5	5.0	7.1	8.5	9.4
			Heat kW	3.2	4.0	6.0	8.0	9.0	10.3
SMART		Embedded	Wi-Fi	•	•	•	•	•	•
SWAKI		Smart Diagnosis		•	•	•	•	•	•
ENERGY	=\\\\\\\\\\\\\\\\\\\\\\\\\\\\\\\\\\\\\	Energy Display & Monitoring		•	•	•	•	•	•
EFFICIENCY		Active Ene Control - 4	rgy Step	•	•	•	•	•	•
CLEAN,	$\begin{bmatrix} \Phi & \Phi \\ \Phi & \Phi \\ \Phi & \Phi \end{bmatrix}$	Plasmaster Ionizer ^{PLUS}		•	•	•	•	•	•
PURIFIED AIR		Auto Clean	ing	•	•	•	•	•	•
DURABILITY		10-Year Inverter Compressor Warranty		•	•	•	•	•	•
CORE TECHNOLOGY		Smart Inverter Compressor		•	•	•	•	•	•
		Low Noise		•	•	•	•	•	•
QUIET & COMFORTABLE		Comfort Ai	ir	•	•	•	•	•	•
		Quick & Ea Installation		•	•	•	•	•	•
COMFORT	4	4-Way Su	ving	•	•	•	•	•	•
COOL	*	Jet Cool		•	•	•	•	•	•
CONTROL	DRY CONTACT	Dry Contact		•	•	•	•	•	•
ENERGY	* * * *	Cooling		6	4	3.5	3	3	2.5
RATING	* * * *	Heating		6	5	4	3.5	3.5	3

 $[\]label{eq:constraint} {}^{\star} \mbox{ Feature can be accessed using LG SmartThinQ App on Android (v 4.1) or IOS (v iOS9) smartphone. Internet connection required. Wi-Fi dongle required, sold separately. }$

CONTROL



Remote Control

WH Series

Built-In Wi-Fi



- 1 Comfort Air Mode
- 2 On / Off
- 3 Light Off
- 4 Operation Mode
- 5 Temperature Setting
- 6 Indoor Fan Speed
- Energy Control
- 8 Jet Cool / Jet Heat
- 9 Airflow Control (Up and Down)
- Airflow Control (Left and Right)
- 11 Room Temperature
- 12 Function
- 13 Timer
- 14 Set / Clear

Commercial Application

Model	AB.	260 T T T T T T T T T T T T T T T T T T T	(IAC black A) - N too C	TO SECOND
	PREMTB001	PREMTA000	PACEZA000	PACS4B000
	(STANDARD WIRED)	(Premium WIRED)	(AC EZ TOUCH)	(AC SMART 4)
Requirement			PI485 card	PI485 card
WH09	✓	✓	✓	✓
WH12	√	✓	✓	✓
WH18	/	1	1	/
WH24	√	✓	1	/
WH30	√	✓	1	✓
WH34	✓	✓	1	/

Model	011 TO 12 TO	Constitution of the consti	
	PACP4B000	PACM4B000	PMNFP14A1
	Power Module (ACP)	(AC MANAGER 4)	(PI485 32 IDU)
Requirement	PI485 card	PI485 card & ACP	One per outdoor unit
WH09	✓	✓	_
WH12	✓	✓	/
WH18	✓	✓	/
WH24	✓	✓	/
WH30	✓	✓	/
WH34	1	✓	/

SPECIFICATIONS

WH Series

Built-In Wi-Fi

Indoor Unit: WH09SKN-18 / Outdoor Unit: WH09SKNU-18 Indoor Unit: WH12SKN-18 / Outdoor Unit: WH12SKNU-18 Indoor Unit: WH12SKNU-19 / Outdoor Unit: WH18SLU-19







Model				WH09SK-18	WH12SK-18	WH18SL-19	
Indoor Unit	Indoor Unit		Unit	WH09SKN-18	WH12SKN-18	WH18SLN-19	
Outdoor Unit				WH09SKNU-18	WH12SKNU-18	WH18SLU-19	
Rated	Cooling		kW	2.50	3.50	5.00	
Capacity	Heating		kW	3.20	4.00	6.00	
Capacity	Cooling	Min ~ Max	kW	0.89 ~ 3.70	0.89 ~ 4.20	1.0 ~ 6.0	
Range	Heating	Min ~ Max	kW	0.89 ~ 5.0	0.89 ~ 6.0	1.0 ~ 9.0	
	Cooling	Rated	kW	0.51	0.86	1.22	
Power Input	Heating	Rated	kW	0.65	0.87	1.38	
Running	Cooling	Rated	A	2.80	4.00	5.10	
Current	Heating	Rated	A	3.80	4.10	5.90	
Full Load Amp			A	6.50	6.50	12.70	
EER	<i>J</i> 3		W/W	4.88	4.07	4.10	
AEER			-	4.76	4.01	4.10	
COP			W/W	4.90	4.60	4.35	
ACOP			-	4.80	4.53	4.34	
Energy Label	/ Star Ratings	Cooling	-	6.0 STAR	4.0 STAR	3.5 STAR	
		Heating	-	6.0 STAR	5.0 STAR	4.0 STAR	
Power Supply			Ø, V, Hz	1Ph, 220~240V, 50Hz	1Ph, 220~240V, 50Hz	1Ph, 220~240V, 50Hz	
	Air Flow Rate	Max / H / M / L / SL	L/s	333 / 200 / 166 / 86 / 63	333 / 200 / 166 / 86 / 63	383 / 283 / 233 / 183	
ndoor	Sound Pressure Level	Cooling, Max / H / M / L / SL	dB(A)	- / 42 / 36 / 26 / 22	- / 42 / 36 / 26 / 22	- / 46 / 41/ 36 / 27	
	Dimensions (W × H × D)	Net	mm	998 x 345 x 210	998 x 345 x 210	1060 / 360 / 265	
	Weight	Net	kg	12.0	12.0	16.6	
	Compressor		-	Twin Rotary	Twin Rotary	Twin Rotary	
	Condenser	Corrosion Protection	-	Gold	Gold	Gold	
	Sound Pressure	Cooling, Rated	dB(A)	49	49	49	
	Level	Heating, Rated	dB(A)	51	51	52	
	Sound Power Leve		dB(A)	63	63	65	
Outdoor	Dimensions (W × H × D)	Net	mm	770 × 545 × 288	770 x 545 x 288	870 x 650 x 330	
		Not	Iva	25	25	45.7	
	Weight	Net	kg	35	35		
	Operation Range	Cooling	°C DB	-10 ~ 48	-10 ~ 48	-10 ~ 48	
		Heating	°C DB	-10 ~ 24	-10 ~ 24	-10 ~ 24	
				Field Connections			
Circuit Breake	er		А	15	15	20	
Power Supply	Guide		No.	3 Core + Earth	3 Core + Earth	3 Core + Earth	
Power Supply	to Unit		-	Outdoor	Outdoor	Outdoor	
Power and Co	ommunication Cable		No. x mm ²	4 x 1.0 (Including Earth)	4 x 1.0 (Including Earth)	4 x 1.0 (Including Earth)	
				Field Piping			
	Size	Liquid	mm(inch)	Ø 6.35 (1/4)	Ø 6.35 (1/4)	Ø 6.35 (1/4)	
Piping	SIZE	Gas	mm(inch)	Ø 9.52 (3/8)	Ø 9.52 (3/8)	Ø 12.7 (1/2)	
.p9	Connections Method	Indoor / Outdoor	-	Flared / Flared	Flared / Flared	Flared / Flared	
Drain Hose Si		O.D, I.D	mm	21.5, 16.0	21.5, 16.0	20.0, 15.0	
		Min ~ Max	m	3 ~ 20	3 ~ 20	3 ~ 30	
Between	Piping Length	Pre-Charge Length	m	12.5	12.5	7.5	
ndoor &	Max. Elevation Difference		m	10	10	20	
Outdoor		Max. Elevation Difference Piping Connection Heat Insulation		Both liquid and gas pipes	Both liquid and gas pipes	Both liquid and gas pipes	
	7 Iping Connection		-	R32	R32	R32	
		Type					
Refrigerant C	harge	Pre Charge	g	900	900	1300	
		Additional Charge	g/m	20	20	20	
		Control	-	Electronic Expansion Valve	Electronic Expansion Valve	Electronic Expansion Valve	

SPECIFICATIONS

WH Series

Built-In Wi-Fi

Indoor Unit : WH24SLN-18 / Outdoor Unit : WH24SLU-18 Indoor Unit : WH30SRN-18 / Outdoor Unit : WH30SRU-18 Indoor Unit : WH34SRN-18 / Outdoor Unit : WH34SRU-18







Model				WH24SL-18	WH30SR-18	WH34SR-18	
Indoor Unit		Unit	WH24SLN-18	WH30SRN-18	WH34SRN-18		
Outdoor Unit	 t			WH24SLU-18	WH30SRU-18	WH34SRU-18	
Rated	Cooling		kW	7.10	8.50	9.40	
Capacity	Heating		kW	8.00	9.00	10.30	
Capacity	Cooling	Min ~ Max	kW	1.0 ~ 8.60	2.0 ~ 9.50	2.0 ~ 11.20	
Range	Heating	Min ~ Max	kW	1.0 ~ 10.60	2.0 ~ 12.0	2.0 ~ 12.8	
	Cooling	Rated			2,260	2,680	
Power Input	Heating	Rated	kW	1,890 1,990	2,240	2,740	
D	Cooling	Rated	A	8.40	10.10	12.00	
Running Current	Heating	Rated	A	8.90	10.00	12.30	
Full Load Am		Nacco	A	12.70	16.00	16.00	
EER	lbs		W/W	3.76	3.76	3.51	
AEER			-	3.75	3.76	3.51	
COP			W/W	4.02	4.02	3.76	
ACOP		Cooling	-	4.02	4.01	3.76	
Energy Label	/ Star Ratings	Cooling	-	3.0 STAR	3.0 STAR	2.5 STAR	
		Heating	-	3.5 STAR	3.5 STAR	3.0 STAR	
Power Supply	у		Ø, V, Hz	1Ph, 220~240V, 50Hz	1Ph, 220~240V, 50Hz	1Ph, 220~240V, 50Hz	
	Air Flow Rate	Max / H / M / L / SL	L/s	383 / 283 / 233 / 183	516 / 416 / 350 / 283	516 / 416 / 350 / 283	
ndoor	Sound Pressure Level	Cooling, Max / H / M / L / SL	dB(A)	- / 49 / 44 / 40 / 30	-/51/46/42/33	-/51/46/42/33	
	Dimensions (W × H × D)	Net	mm	1060 x 360 x 265	1200 x 360 x 265	1200 x 360 x 265	
	Weight	Net	kg	16.6	18.50	18.50 Twin Rotary Gold	
	Compressor		-	Twin Rotary	Twin Rotary	Twin Rotary	
	Condenser	Condenser Corrosion Protection		Gold	Gold	Gold	
	Sound Pressure	Cooling, Rated	dB(A)	55	55	55	
	Level	Heating, Rated	dB(A)	56	57	57	
Outdoor	Sound Power Level		dB(A)	66	66	66	
	Dimensions (W × H × D)		mm	870 × 800 × 320	950 x 832 x 330	950 x 832 x 330	
	Weight	Net	kg	55.0	67.1	67.1	
		Cooling	°C DB	-10 ~ 48	-10 ~ 48	-10 ~ 48	
	Operation Range	Heating	°C DB	-15 ~ 24	-15 ~ 24	-15 ~ 24	
				Field Connections			
Circuit Break	er		А	20	25	25	
Power Supply	y Guide		No.	3 Core + Earth	3 Core + Earth	3 Core + Earth	
Power Supply	y to Unit		-	Outdoor	Outdoor	Outdoor	
Power and Co	ommunication Cable		No. x mm ²	4 x 1.0 (Including Earth)	4 x 1.0 (Including Earth)	4 x 1.0 (Including Earth)	
				Field Piping		, , , , , , , , , , , , , , , , , , , ,	
		Liquid	mm(inch)	Ø 9.52 (3/8)	Ø 9.52 (3/8)	Ø 9.52 (3/8)	
Piping	Size	Gas	mm(inch)	Ø 15.88 (5/8)	Ø 15.88 (5/8)	Ø 15.88 (5/8)	
	Connections Method			Flared / Flared	Flared / Flared	Flared / Flared	
Drain Hose S	iize	O.D, I.D	mm	20, 15	20, 15	20, 15	
	Piping Length	Min ~ Max	m	3 ~ 30	3 ~ 30	3 ~ 30	
Between Indoor &	-iping Length	Pre-Charge Length	m	7.5	7.5	7.5	
outdoor &	Max. Elevation Difference		m	20	20	20	
	Piping Connection F	Heat Insulation	-	Both liquid and gas pipes	Both liquid and gas pipes	Both liquid and gas pipes	
		Туре	-	R32	R32	R32	
		Pre Charge g 1750 2000		2000			
Refrigerant C	Lharge	Additional Charge	g/m	20	20	20	
				Electronic Expansion Valve	Electronic Expansion Valve		

DETAILED FEATURE LIST

Category	Function		WH09SK-18	WH12SK-18	WH18SL-19	WH24SL-18	WH30SR-18	WH34SR-18
	Air Supply Ou	ıtlet	1	1	1	1	1	1
	Airflow Direc	tion Control (Left & Right)	5 Steps	5 Steps	5 Steps	5 Steps	5 Steps	5 Steps
Air Flow Air Purifying Reliability	Airflow Direction Control (Up & Down)		6 Steps	6 Steps	6 Steps	6 Steps	6 Steps	6 Steps
	Auto Swing (Left & Right)	•	•	•	•	•	•
Air Flow	Auto Swing (Up & Down)	•	•	•	•	•	•
	Fan Speed St	eps (Fan / Cool / Heat	6/6/6	6/6/6	6/6/6	6/6/6	6/6/6	6/6/6
	Natural Wind	(Auto Wind)	• / •	•/•	•/•	•/•	• / •	•/•
	Jet Cool / Jet	Heat (Power Wind)	•	•	•	•	•	•
	Comfort Air		•	•	•	•	•	•
Air	Pre-filter (Wa	ashable / Anti-Bacteria)	•	•	•	•	•	•
Purifying	Plasma Air Pı	urifier (Ionizer)	•	•	•	•	•	•
	Hot Start		•	•	•	•	1 5 Steps 6 Steps 6 (6 / 6 / 6 / 6 / 6 / 6 / 6 / 6 / 6 /	•
B 0 100	Self Diagnosi	S	•	•	•	•	•	•
Reliability	De-Ice Contro	ol (Defrost)	•	•	•	•	•	•
	Dry (Dehumio	dification) Operation	•	•	•	•	•	•
	Auto Change	over	•	•	•	•	•	•
	Auto Cleanin	g (Coil Dry)	•	•	•	•	•	•
	Auto Restart	Operation	•	•	•	•	•	•
	Forced Operation		•	•	•	•	•	•
	Group Contro	ol ¹	X	X	X	•	•	•
	Sleep Mode		7hr	7hr	7hr	7hr	7hr	7hr
	Timer 24hr (0	On/Off) / 7hr (Off)	•/X	•/X	•/X	● / X	• / X	X / ●
Convenience	Two Thermist	or Control ¹	•	•	•	•	•	•
	Low Ambient	Operation	•	•	•	•	•	•
	Overheating I	Protection	•	•	•	•	•	•
	Outdoor Silent Mode		•	•	•	•	•	•
	Smart Diagno	osis	•	•	•	•	•	•
	Indoor Unit D	isplay Type	Number Display	Number Display	Number Display	Number Display	Number Display	Number Display
	Indoor Unit D	isplay Light	On / Off	On / Off	On / Off	On / Off	On / Off	On / Off
	Energy Displa	ay	•	•	•	•	•	•
	Energy Contr	ol	Active Energy Control	Active Energy Control	Active Energy Control	Active Energy Control	Active Energy Control	Active Energy Control
	Wired Remot	e Controller (Standard) ²	•	•	•	PREMTB001	PREMTB001	PREMTB001
		(See Remote Controller Section)	AKB74955603	AKB74955603	AKB74955603	AKB74955603	AKB74955603	AKB74955603
	Hand-held Wireless Controller	Setting Temperature Range (Cooling)	18~30 °C (64~86 °F)	18~30 °C (64~86 °F)	18~30 °C (64~86 °F)	18~30 °C (64~86 °F)	18~30 °C (64~86 °F)	18~30 °C (64~86 °F)
		Setting Temperature Range (Heating)	16~30 °C (60~86 °F)	16~30 °C (60~86 °F)	16~30 °C (60~86 °F)	16~30 °C (60~86 °F)	16~30 °C (60~86 °F)	16~30 °C (60~86 °F)
	Network Solution (LGAP)		•	•	•	•	•	•
	Dry Contact ²		PDRYCB000, PDRY- CB100, PDRYCB400, PDRY- CB500	PDRYCB000, PDRY- CB100, PDRYCB400, PDRY- CB500	PDRYCB000, PDRY- CB100, PDRYCB400, PDRY- CB500	PQDSB1, PQDSBC, PQDSBC1, PQDSBNGCM1	PQDSBC, PQDSBC1,	PQDSB1, PQDSBC, PQDSBC1, PQDSBNGCM1
	Outdoor Unit PI 485 ²		PMNFP14A*	PMNFP14A*	PMNFP14A*	PMNFP14A1	PMNFP14A1	PMNFP14A1
Special	Wi-Fi		Embedded	Embedded	Embedded*	Embedded	Embedded	Embedded
Function Kit	Smart Inverte (SIMs) ²	er Monitoring System	PSWMOZ3	PSWMOZ3	PSWMOZ3	PSWMOZ3	PSWMOZ3	PSWMOZ3
Others	DRED (Demar	nd Response Enabling Device)	•	•	•	•	•	•

Note

- : Applied, X: Not Applied
- Filters are optional in some specific areas.

 !: This function can be operated only when the wired remote controller is connected. The applicability of each function depends on the above table.

 !: Optional accessories must be purchased separately. If shown as "Embedded", this function is included in product.

 The function Wi-Fi is only compatible with 2.4 GHz band. (802.11 b/g/n)

 Some specifications may be changed without notifications due to our policy of innovation.

 The air conditioner which DRED is available is capable of DRM1, DRM2 and DRM3 and complies with standard AS/NZS 4755.3.1.

CORPORATE SOCIAL RESPONSIBILITY

LG Electronics Australia pursues a sustainable management policy that aims to balance the needs of society, the environment, and the economy.

We are active members of the communities we live and work in. LG Electronics Australia has been involved in many CSR initiatives recently, including World Environment Day clean up, the Children's Hospital Westmead and Cure Cancer Australia.

Cure Cancer Australia

We supported their Sydney Airport Community Christmas Giving Appeal by providing the screens for the digital Christmas tree. The appeal raised a record \$408,000. This money will fund a two-year grant for one of Australia's brightest emerging cancer researchers, Dr Orazio Vittorio, into neuroblastoma, a cancer with low survival rates. Over the last 6 years, the Appeal has raised over \$1.4 Million.

LG Australia - the innovation and learning partner of MCA

We strive to help the next generation of trailblazers and inventors and are excited to be Major Sponsor of Innovation and Learning with the Sydney's Museum of Contemporary Art. The museum runs a number of creative learning programs for kids that aim to encourage looking, thinking and creating in new ways.





CHOICE Recommended Air Conditioners



WH09SK-18



WH24SL-18



WH30SR-18





For more information visit lg.com/au/split-system-air-conditioner