### **Specifications**

SE3DD Series		55SE3DD	49SE3DD	43SE3DD
	Screen Size	55"	49"	43"
	Panel Technology		IPS	
	Aspect Ratio	16:9		
	Native Resolution	1,920 x 1,080 (FHD)		
PANEL	Brightness	300 cd/m <sup>2</sup>		
	Contrast Ratio	1,000:1 (Typ.)		
	Dynamic CR	500,000:1		
	Viewing Angle (H x V)	178 x 178		
	Response Time	12 ms (G to G BW), 9.0 ms (WOT)	12ms (G to G BW), 10.1 ms (WOT)	12ms (G to G BW), 9.4 ms (WOT)
	Surface Treatment	Hard coating (3H), Anti-glare treatment of the front polarizer (Haze 1% (Typ.))		
	Guaranteed Operating Hours	16 Hrs		
		Landscape & Portrait		
	Orientation	HDMI (2), Analog (RGB), Audio, USB		
PHYSICAL SPECIFICATION	Input	External Speaker Out		
	Output  Evternal Control			
	External Control	RS232C (In/Out), RJ45, IR Receiver  Black		
	Bezel Color			
	Bezel Width	4 222 7440 225	11.9 mm (T/R/L), 18 mm (B)	0000 5000 000
	Monitor Dimension (W x H x D)	1,238 x 714.9 x 38.6 mm	1,102.2 x 638.5 x 38.6 mm	969.6 x 563.9 x 38.6 mm
	Weight (Head)	17.1 kg	13.9 kg	9.6 kg
	Monitor with Optional Stand & Speaker Dimensions (W x H x D)	1,238 x 773.4 x 219.6 mm	1,102.2 x 696.8 x 219.6 mm	969.6 x 622.2 x 193 mm
	Weight (Head+Stand+Speaker)	19.9 kg	17.7 kg	12.6 kg
	Carton Dimensions (W x H x D)	1,330 x 807 x 170 mm	1,197 x 760 x 166 mm	1,052 x 650 x 123 mm
	Packed Weight	21.3 kg	17.0 kg	12.2 kg
	VESA™ Standard Mount Interface	300 x 300 mm	300 x 300 mm	200 x 200 mm
SPECIAL FEATURES		Temperature Sensor, Tile Mode (Up to 15x15), Natural Mode@Tile Mode, DPM Select, DPM Wake Up, ISM Method, Energy Saving, Smart Energy Saving, USB Content Scheduling, Conformal Coating, SNMP Support, Wi-Fi Ready (Dongle), No Signal Image setting, Holiday Schedule/Local Time Auto Setting, Fail over, Wake on LAN		
ENVIRONMENTAL	Operating Temperature Range	0 °C to 40 °C		
CONDITIONS	Operating Humidity Range	10 % to 80 %		
POWER	Power Supply	100-240V-, 50/60Hz		
	Power Type	Built-In Power		
POWER	Тур.	80 W	65 W	55 W
CONSUMPTION	Smart Energy Saving	55 W	50 W	45 W
STANDARD (CERTIFICATION)	Safety	UL/cUL/CB/TUV/KC		
	EMC	FCC Class "A" / CE / KCC		
	ErP / Energy Star	Yes / Yes (Energy Star 7.0)		
MEDIA PLAYER COMPATIBILITY	OPS Type Compatible	No		
	External Media Player Attachable	Yes (MP500/MP700)		
SOFTWARE	Content Management Software	SuperSign W	SuperSign W	SuperSign W
COMPATIBILITY	Control and Monitoring Software	SuperSign C	SuperSign C	SuperSign C
	Basic	Remote Controller (include battery 2ea), Power Cord, QSG, RGB Cable, Regulation Book, IR Receiver		
ACCESSORIES	Optional	Speaker (SP-5000), Stand (ST-492T), Media Player (MP500/MP700), Wall Bracket (LSW350B), VESA Adapter (AM-B330S), Wi-Fi Dongle (AN-WF500), Touch Overlay (KT-T550)	Speaker (SP-5000), Stand (ST-492T), Media Player (MP500/MP700), Wall Bracket (LSW350B), VESA Adapter (AM-B330S), Wi-Fi Dongle (AN-WF500), Touch Overlay (KT-T490)	Speaker (SP-5000), Stand (ST-432T), Media Player (MP500/MP700), Wall Bracket (LSW230B), VESA Adapter (AM-B220S), Wi-Fi Dongle (AN-WF500), Touch Overlay (KT-T430)

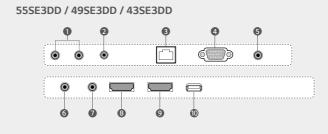
### Connectivity

1 SPEAKER OUT 6 RS232C IN

2 AUDIO IN 7 RS232C OUT

**8** HDMI 1 3 LAN

9 HDMI 2







HDMI"

Learn more www.lg.com/b2b

You Tube youtube.com/c/LGECommercialDisplay

 $\ensuremath{\mathsf{LG}}$  may make changes to specifications and product descriptions without notice. Copyright © 2017 LG Electronics Inc. All rights reserved. "LG Life's Good" is a registered trademark of LG Corp. The names of products and brands mentioned here may be the trademarks of their respective owners.



## Simple Way to Manage Your Digital Signage Standard Essential SE3DD Series



Simplify promotion content or sales information management with the LG SE3DD Series that satisfies a wide range of display purposes in your business. This series has a practical design with a slim bezel and depth for optimum space utilization. Multiple screen sizes ensure the best selection for your business environment.


### **Key Features**

### Sleek Design



### Slim Bezel & Depth

The thin bezel & depth allows a perfect fit for a



### Detachable Logo

Portrait mode allows the logo to be positioned in the desired setting.



### Cable Management

The well-organized cable terminals in the back optimize available space.



## **USB Content**





Play and schedule contents with a USB

connection-no server connection required.

**USB Content Scheduling** 

\*Supported Content Type: Video (MPEG1/2/4, H.264), Audio (MP3, AC3, MPEG, AAC, HEAAC, LPCM), Image (JPEG, PNG, BMP)

### **Dust & Humidity** Protection



### **Conformal Coating**

Circuit board reliability is enhanced with conformal coating that protects against dust, iron powder, humidity and other harsh





# Simple Way to Manage Your Digital Signage

## Standard Essential SE3DD Series



Screen Sizes

55", 49", 43"

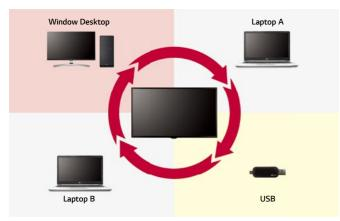
- SE3DD Series
   Edge LED
- Brightness: 300 cd/m<sup>2</sup>
- Bezel: T/L/R 11.9 mm, B 18.0 mm
- Depth: 38.6 mm
- Interface: HDMI (2), RGB, RJ45, IR, RS232C, USB

### **Other Features**

### **Convenient Management**

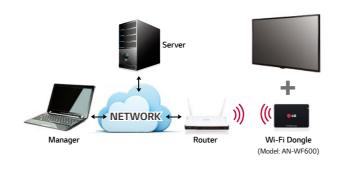
### **Enhanced Connectivity**

Through its diverse interface, the signage lets you connect more than one device for optimal use.



### Wi-Fi Support

SE3DD Series supports Wi-Fi USB dongle connection for convenient content distribution. And SNMP support ensures convenient network management.



\* SNMP: Simple Network Management Protocol

### **Convenient Screen Mode**

### No Signal Image

In case a media player is disconnected, it is possible to play back the image preset by users using USB instead of the no signal image.



### Scheduled Screen Wash\*

Prevent residual images with the screen transition feature.

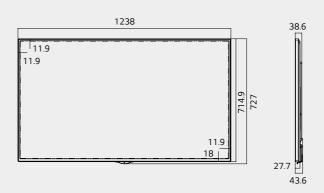


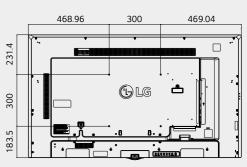
### Dimension (unit:mm)

### 55"

1,238 x 714.9 x 38.6 /

17.1 kg

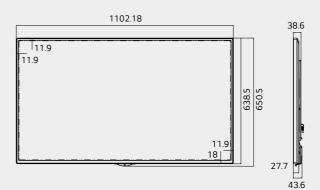


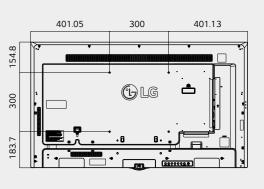


### 49"

1,102.2 x 638.5 x 38.6 /

13.9 kg





### 43"

969.6 x 563.9 x 38.6 /

9.6 kg

