
# **Clear Transparent and True Color Expression**

Transparent Signage WFB Series



## **Key Features**

## **Advanced IPS Technology**



## **Superior Color Gamut**

With Superior Color Gamut, WFB presents more clearer image.





Conventional

WFB (FHD)

#### **Superior Picture Quality**

LG IPS technology provides true color image as the actual product color.






Conventional



WFB (FHD)

#### **Higher Transparency**

M+ (RGBW) Panel enables the transparency higher than conventional RGB panel so that it increases the image visibility.





#### Wide Viewing Angle

IPS panel technology has the better control of liquid crystal. As a result, it allows users to view the screen virtually at any angle.



### Cost Effectiveness



#### Low Power Consumption by M+

It has excellent energy-efficiency and cost-savings with the M+ panel, which decreases power consumption by 30% compared to the RGB panel.





## **Clear Transparent and True Color Expression**



Screen Sizes

55", 49"

WFB Series

• Resolution : 1,920 x 1,080 (FHD) • Transmittance : 10% (55"), 9.4% (49")

Specifica <sup>-</sup>	tions	55WFB	49WFB
PANEL	Screen Size	54.64" (1,387.80mm) diagonal	48.5" (1,232.0mm) diagonal
	Panel Technology	IPS	IPS
	Aspect Ratio	16:9	16:9
	Native Resolution	1,920 x 1,080 (FHD)	1,920 x 1,080 (FHD)
	Transmittance	10%	9.4%
	Contrast Ratio	1,000 (Typ.)	1,300
	Viewing Angle (H x V)	178 x 178	178 x 178
	Response Time	9ms (G to G)	8ms (G to G)
	Surface Treatment	Hard coating(2H), Anti-reflection treatment of the front polarizer	Hard coating(2H), Anti-reflection treatment of the front polarizer (Reflectance < 2%)
	Guaranteed Operating Hour	24 Hours	24 Hours
	Orientation	Portrait & Landscape	Portrait & Landscape
CONNECTIVITY	Input	LVDS(1)	LVDS(1)
PHYSICAL SPECIFICATION	Color	Black	Black
	Bezel Width	35.75mm (T), 66.55mm (B), 98.8mm (L), 18.7mm (R)	64.1mm (T), 18.7mm (B), 18.7mm (L), 125.86mm (R)
	Monitor Dimension (W x H x D)	1,331.1 x 786.7 x 11.2mm	1,222.34 x 690.8 x 11.2mm
	Weight (Head)	6.6kg	5.4kg
	Carton Dimensions (W x H x D)	1,421 x 877 x 118mm	1,303 x 771 x 118mm
	Packed Weight	10.8kg	9.0kg
ENVIRONMENTAL CONDITIONS	Operating Temperature Range	0°C to 40°C	0°C to 40°C
	Operating Humidity Range	10 % to 80 %	10 % to 80 %
POWER	Power Consumption (Typ.)	5.52W (12V input)	5.4W (12V input)

Simple Book (1)

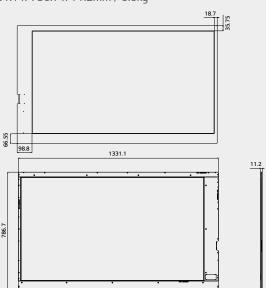
#### Dimension (unit:mm)

55"

ACCESSORY

1,331.1 x 786.7 x 11.2mm / 6.6kg

Accessory



49"

1,222.34 x 690.8 x 11.2mm / 5.4kg

1222.34

Simple Book (1)