

Innovation for a Better Life





LG315N1C-G4

60 cell

LG's new module, LG NeONTM 2, adopts Cello technology. Cello technology replaces 3 busbars with 12 thin wires to enhance power output and reliability. LG NeONTM 2 demonstrates LG's efforts to increase customer's values beyond efficiency. It features enhanced warranty, durability, performance under real environment, and aesthetic design suitable for roofs.











Enhanced Performance Warranty

LG NeON™ 2 has an enhanced performance warranty. The annual degradation has fallen from -0.7%/yr to -0.6%/yr. Even after 25 years, the cell guarantees 2.4%p more output than the previous LG NeON™ modules.



High Power Output

Compared with previous models, the LG NeON™ 2 has been designed to significantly enhance its output efficiency, thereby making it efficient even in limited space.



Aesthetic Roof

LG NeON™ 2 has been designed with aesthetics in mind; thinner wires that appear all black at a distance. The product may help increase the value of a property with its modern design.



Outstanding Durability

With its newly reinforced frame design, LG has extended the warranty of the LG NeON $^{\text{TM}}$ 2 for an additional 2 years. Additionally, LG NeON $^{\text{TM}}$ 2 can endure a front load up to 6000 Pa, and a rear load up to 5400 Pa.



Better Performance on a Sunny Day

LG NeON $^{\rm IM}$ 2 now performs better on sunny days thanks to its improved temperature coefficiency.



Double-Sided Cell Structure

The rear of the cell used in LG $NeON^m 2$ will contribute to generation, just like the front; the light beam reflected from the rear of the module is reabsorbed to generate a great amount of additional power.

About LG Electronics





Mechanical Properties

| Cells | 6 x 10 |
|------------------------|----------------------------------|
| Cell Vendor | LG |
| Cell Type | Monocrystalline / N-type |
| Cell Dimensions | 156.75 x 156.75 mm / 6 inches |
| # of Busbar | 12 (Multi Wire Busbar) 🐡 |
| Dimensions (L x W x H) | 1640 x 1000 x 40 mm |
| | 64.57 x 39.37 x 1.57 inch |
| Front Load | 6000 Pa / 125 psf 🐞 |
| Rear Load | 5400 Pa / 113 psf 🐞 |
| Weight | 17.0 ± 0.5 kg / 37.48 ± 1.1 lbs |
| Connector Type | MC4, MC4 Compatible, IP67 |
| Junction Box | IP67 with 3 Bypass Diodes |
| Length of Cables | 2 x 1000 mm / 2 x 39.37 inch |
| Glass | High Transmission Tempered Glass |
| Frame | Anodized Aluminum |

Certifications and Warranty

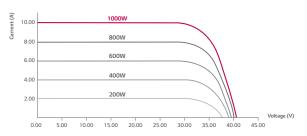
| Certifications | IEC 61215, IEC 61730-1/-2 |
|-------------------------------|--------------------------------------|
| | IEC 62716 (Ammonia Test) |
| | IEC 61701 (Salt Mist Corrosion Test) |
| | ISO 9001 |
| | UL 1703 |
| Module Fire Performance (USA) | Type 1 (UL1703)(LGxxxN1C-G4.AUF) |
| Fire Rating (for CANADA) | Class C (ULC/ORD C1703) |
| Product Warranty | 12 years 🐡 |
| Output Warranty of Pmax | Linear warranty* 🜞 |
| | |

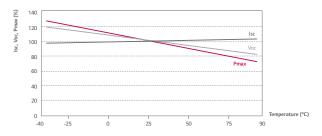
^{* 1) 1}st year. 98%, 2) After 2nd year. 0.6%p annual degradation, 3) 83.6% for 25 years

Temperature Characteristics

| NOCT | 46 ± 3 ℃ |
|------|--------------|
| Pmpp | -0.38 %/°C 🌞 |
| Voc | -0.28 %/°C |
| Isc | 0.03 %/℃ |

Characteristic Curves





Electrical Properties (STC *)

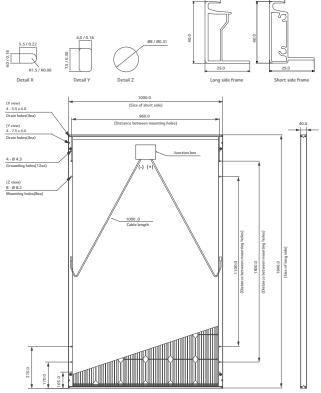
| Module Type | 315 W |
|--------------------------------|-----------|
| MPP Voltage (Vmpp) | 33.2 |
| MPP Current (Impp) | 9.50 |
| Open Circuit Voltage (Voc) | 40.6 |
| Short Circuit Current (Isc) | 10.02 |
| Module Efficiency (%) | 19.2 |
| Operating Temperature (°C) | -40 ~ +90 |
| Maximum System Voltage (V) | 1000 |
| Maximum Series Fuse Rating (A) | 20 |
| Power Tolerance (%) | 0~+3 |

Electrical Properties (NOCT*)

| Module Type | 315 W |
|-----------------------------|-------|
| Maximum Power (Pmax) | 230 |
| MPP Voltage (Vmpp) | 30.4 |
| MPP Current (Impp) | 7.58 |
| Open Circuit Voltage (Voc) | 37.6 |
| Short Circuit Current (Isc) | 8.08 |

^{*} NOCT (Nominal Operating Cell Temperature): Irradiance 800 W/ m^2 , ambient temperature 20 °C, wind speed 1 m/s

Dimensions (mm/in)





North America Solar Business Team LG Electronics U.S.A. Inc 1000 Sylvan Ave, Englewood Cliffs, NJ 07632

Contact: lg.solar@lge.com www.lgsolarusa.com

Product specifications are subject to change without notice. DS-N2-60-C-G-F-EN-50427

Copyright © 2015 LG Electronics. All rights reserved. 01/04/2015



^{*} STC (Standard Test Condition): Irradiance 1000 W/m², Module Temperature 25 °C, AM 1.5 *The nameplate power output is measured and determined by LG Electronics at its sole and absolute discretion. *The typical change in module efficiency at 200 W/m² in relation to 1000 W/m² is -2.0%.