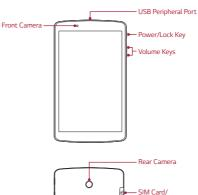
QUICK START GUIDE

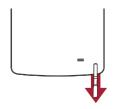
LG GPad F 8.0

Getting to Know Your Device



Stylus Pen

Your LG G Pad F^{m} 8.0 comes with a convenient stylus pen that you can use to input commands and navigate your device. It also works well with popular writing and drawing applications. To remove the stylus pen, slide it out from the bottom of the device.

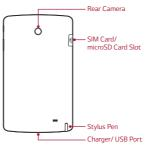






MBM65016501 (1.0)

U.S. Cellular® Customer Care: 1-888-944-9400



All materials in this QSG including, without limitation, the design, the text, and any marks are the property of LG Electronics USA, Inc. Copyright © 2015 LG Electronics USA, Inc. Copyright © 2015 LG Electronics USA, Inc. ALL RIGHTS RESERVED. LG, LG Life's Good and the LG logo are registered trademarks of LG Corp. Google and Android are trademarks of Google Inc. Wi-Fi is a registered trademarks of use trademark of the Wi-Fi Alliance. The *Bluetooth*[®] word mark and logos are registered trademarks owned by *Bluetooth* SIG, Inc. and any use of such marks by LG Electronics USA, Inc. is under license. Other trademarks and trade names are those of their respective owners. Unless otherwise specified herein, all accessories referenced herein are sold separately. All features, functionality, and other product specifications are subject to change.

Visit **www.uscellular.com** to view the user guide and more information.

Some content and illustrations may differ from your device depending on the region, service provider, software version, or OS version, and are subject to change without prior notice.

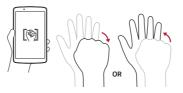
Gesture Shot

Take selfies using Gesture Shot.

Use Gesture Shot

There are two methods for using the Gesture shot feature.

- Raise your hand, with an open palm, until the front camera detects it and a box appears on the screen. Then close your hand into a fist to start the timer, allowing you time to get ready.
- Raise your hand, in a clenched fist, until the front camera detects it and a box appears on the screen. Then unclench your fist to start the timer, allowing you time to get ready.

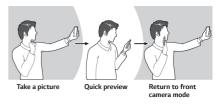


Gesture View

After taking a photo with the front camera lens, you can automatically check the captured photo with this gesture.

1. Tap 🔿 > 🕮 > 💽

- 2. Take a picture with the front camera.
- 3. After taking the picture, bring the device close to your face. The captured photo will be displayed.



NOTE

- Depending on the speed and angle of the gesture, this feature may not work properly.
- When the angle is changed after Quick preview, the device will return back to the camera mode. You should access the Gallery to view the picture again.



www.lg.com/us/



(BC)