

# **INDEX**

8 - 46

# INDOOR UNIT

KEY FEATURES	1
WALL MOUNTED UNIT	1
CEILING MOUNTED CASSETTE	2
CEILING CONCEALED DUCT	3
FRESH AIR INTAKE UNIT	4
CEILING SUSPENDED UNIT	4
COMPATIBILITY	4



53 - 61

# VENTILATION SOLUTION

ERV 54



47 - 52

# HOT WATER SOLUTION

HYDRO KIT 48



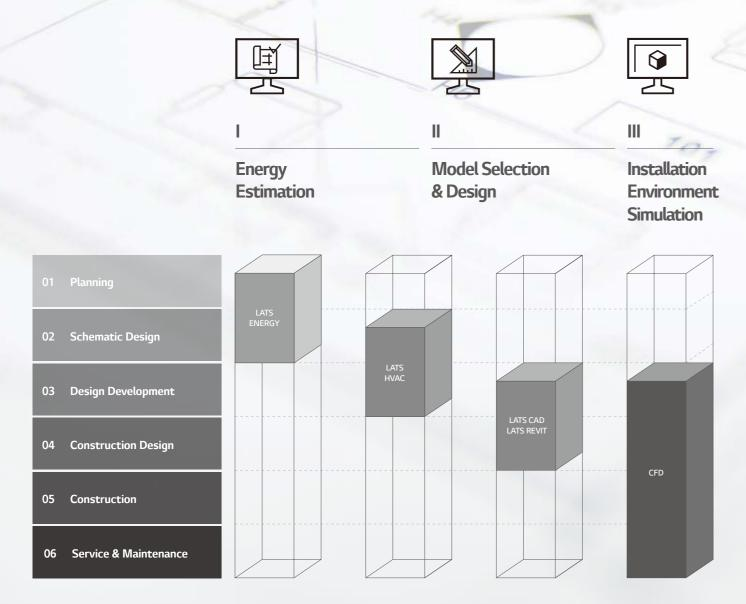
LG Multi V 5 Air Conditioners - Indoor Units

# **ENGINEERING CAPABILITY :HVAC TOOL & SUPPORT**

From planning to service & maintenance and then to de-construction, an architectural project goes along many stages from the beginning to the end of its lifecycle. Along those stages, various engineering tools are applied to solve the diverse issues happening in each stage, with the most optimal solution possible. Due to the usage of such tools, buildings are effectively designed, built, supervised, and maintained throughout the lifecycle.

Dedicated to provide exceptional HVAC engineering support, LG Electronics Air-Solution Business Unit offers several engineering tools and solutions focused on HVAC, during the overall lifecycle of a building, related to the three categories: I. Draft Energy Estimation, II. Model Selection & Design, and III. Installation Environment Simulation. Among them, the LATS\* Program series has been developed to offer optimised tool for LG HVAC systems, providing our customers a fast, easy, and accurate way in everyday duties of Model-selection, Draft Energy Estimation & Designing, and many more.

# \* LATS: LG Air-conditioner Technical Solution



#### 01 Draft Energy Estimation

#### LATS Energy

LATS Energy program is a draft energy estimation program, self-developed by LG. This program helps estimate the draft energy usage and analyses the life cycle cost of LG VRF models during the early stage of a project.



#### 02 Model Selection

#### LATS HVAC

LATS HVAC is an integrated model selection program of LG HVAC products, enabling an accurate and quick selection on the best model suitable to each sites. In addition to model selection, faster estimation on refrigerant piping diameter and additional refrigerant is possible, along with auto printing of reports.



#### 03 Design

#### LATS CAD

LATS CAD enables faster and a more accurate design of LG HVAC products. Moreover, it offers not only designing, but also quotation and installation review in order to minimise problems during installation processes.

#### LATS Revit

LATS REVIT is developed to make 3D designing of LG HVAC products easier than the previous program. It enables engineers to check 3D images from designing stage and prevents possible issues of the installation stage.






#### **04 Installation Environment Simulation**

#### **CFD** Analysis

CFD Analysis is applied in areas of estimating: indoor airflow and temperature distribution while operating VRF products, outdoor airflow distribution, and noise level. By running a simulation before construction, engineers estimate possible issues and find optimal solutions of malfunction that could occur after construction.



LG Multi V 5 Air Conditioners - Indoor Units

# LG CONTROL SOLUTION

MULTI V 5 offers a diverse range of effective control solutions that satisfy specific needs of each building and its user scene. These controlling systems are equipped with user friendly interface, flexible interlocking environment, energy management and smart individual controller for optimised controlling conditions and smart building management.





# **LINE-UP**

# INDOOR UNIT

# **FEATURE OVERVIEW**

	kW		1.5	2.2	2.8	3.6	4.5	5.6	6.2	7.1	8.2	9.0	10.6	12.3	14.1	15.8	22.4	28.0
Туре		Btu/h	5k	7k	9k	12k	15k	18k	21k	24k	28k	30k	36k	42k	48k	54k	76k	96k
	Artcool Mirror		•	•	•	•	•	•		•								
	New Design* New Design*		•	•	•	•	•	•		•		•	•					
	4 Way Cassette (570 x 570)		•	•	•	•	•	•	•									
Ceiling	4 Way Cassette (840 x 840)									•	•	•	•	•	•	•		
Mounted Cassette	2 Way Cassette	0			•	•		•		•								
	1 Way Cassette			•	•	•		•		•								
	Mid / High Static			•	•	•	•	•		•	•		•	•	•	•	•	•
Ceiling Concealed Duct	Low Static		•	•	•	•	•	•	•	•								
	Low Static - Short Depth		•	•	•	•	•	•		•								
Fresh Air Intake Units																	•	•
Ceiling Suspend Unit	ed							•		•			•		•			
HYDRO KIT	High Temperature	NEWI													•		•	
Energy Recovery Ventilator with DX Coil							•			•		•						

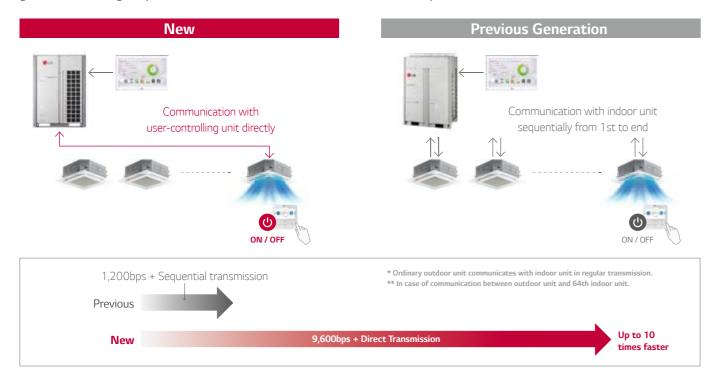
		Occupied /							Thermo	Thermo	Static Pressure	1 Point		Auto	
Energy Monitoring	2 Set Point	Unoccupied Scheduling Function	Group Control	Test Run (Cooling)	Test Run (Heating)	Model Information Monitoring	Auto Addressing	Refrigerant Leakage Detection	On / Off Range Setting (Cooling)	On / Off Range Setting (Heating)	11 Step Control (Only for Ceiling Concealed Duct Type)	Input (On / Off Control)	Filter Sign (Remaining Time)	Rerstart Function Disable / Enable	Wi-Fi Compatible
•	•	•	•	•	•	•	•	•	•	•		•	•	•	•
•	•	•	•	•	•	•	•	•	•	•		•	•	•	•
•	•	•	•	•	•	•	•	•	•	•		•	•	•	•
•	•	•	•	•	•	•	•	•	•	•		•	•	•	•
•	•	•	•	•	•	•	•	•	•	•		•	•	•	•
•	•	•	•	•	•	•	•	•	•	•		•	•	•	•
•	•	•	•	•	•	•	•	•	•	•	•	•	•	•	•
•	•	•	•	•	•	•	•	•	•	•	•	•	•	•	•
•	•	•	•	•	•	•	•	•	•	•	•	•	•	•	•
•	•	•	•	•	•	•	•	•	•	•	•	•	•	•	•
•	•	•	•	•	•	•	•	•	•	•	•	•	•	•	•
				•	•				•	•					

<sup>→</sup> More detailed information, refer to the "MULTI V INDOOR COMPATIBILITY"

# **COMFORT**

# **Quick Control**

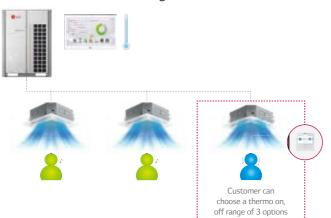
The new Generation indoor unit offers rapid heating and cooling with a response time of up to 10 times faster than previous generations through improved communication method and communication speed.



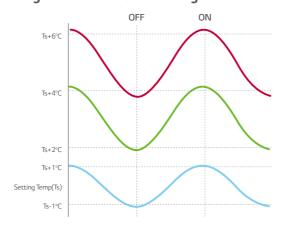
# Thermo On / Off Range Setting (Cooling)

The user can set the cooling thermo on / off range with the wired remote controller to prevent overcooling.

#### **Prevention Overcooling**



#### Cooling Thermo On / Off Range



# Filter Sign (Remaining Time)

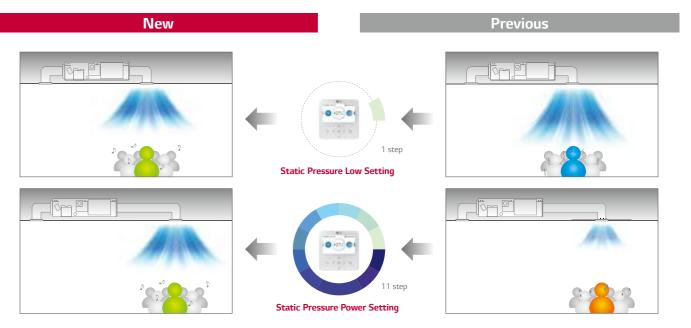
An alarm is activated when the filter needs to be cleaned, the time remaining until cleaning is displayed on the screen.



Remaining time until indoor filter cleaning 1729hr.

# Static Pressure 11 Step Control (Only for Ceiling Concealed Duct)

Depending on the installation environment, the 4th generation ceiling concealed duct can control the static pressure in 11 steps, which helps provide a comfortable environment.



# **CONVENIENCE**

# **Group Control**

In case of group control, users can control more functions than premium models.





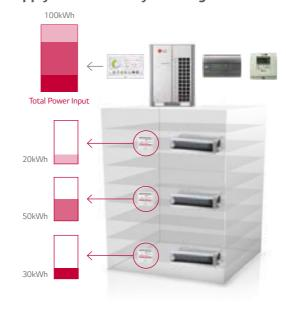
# **Energy Monitoring (Accumulated Electric Energy Check)**

The accumulated electric energy of the indoor unit can be displayed with the wired remote control, as well as with the central controller. This function provides an advantage for energy management.

#### **Install Scene**



#### Apply for multistory building



<sup>\*</sup> Outdoor unit's accumulated electric energy / using rate of individual indoor unit + indoor unit's accumulated electric energy is displayed in wired remote controller, only when central controller, digital integrating electricity meter and PDI are installed and PDI, outdoor unit and indoor unit are connected with power wire. Only total accumulated electric energy is displayed in standard wired remote controller. In premium wired remote controller, that are displayed into week / month / year.

# 1 Point External Input (On / Off Control)

The indoor unit can control external devices without dry contact, so the customer can reduce the cost of installation.




Connection between an indoor unit and external devices through dry contact

**Previous Generation** 

Auto Addressing

# **Auto Addressing**

Addressing time has been reduced by up to 1.5min. (57% quicker than previous generation), so it's quicker to turn on multiple units.



<sup>\* 64</sup>ea indoor units installing time

LG Multi V 5 Air Conditioners - Indoor Units Hot Water Solution Ventilation Solution

<sup>\*</sup> In case of needing more functions beside on / off control, a dry contact is required to be installed.

# **CONVENIENCE**

# Compatibility

#### Outdoor unit

- Any MULTI V series outdoor unit can be installed

#### Indoor unit

- Any MULTI V series can be installed

#### Wired remote controller

- Standard III : PREMTB100
- Standard II: PREMTB001
- Premium : PREMTA000

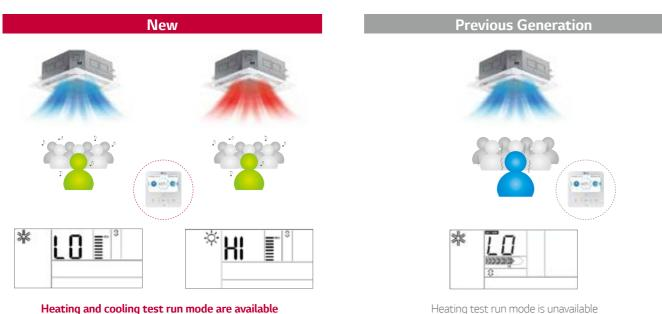
#### Implementable Functions

- Static Pressure 11 Step Control
- Cooling thermo on / off range setting
- Filter Sign
- Control the external devices
- Heating test run mode
- Convenient check information

# Conventional Installing New indoor unit Additional

# Test Run (Heating)

Test run mode can be operated during cooling mode and heating mode for service convenience.



# **Model Information Monitoring**

For easier servicing, the user can check the indoor unit and outdoor unit's information on the wired remote controller.

Category		No.					IVIC	odel					
F:		0					MU	LTI V					
First number Outdoor unit		1					M	JLTI					
Outdoor unit	•	2		Single									
Category		No.	Mo	Model No.			Model		0.	Model			
		0	C:	ST	6		Console	A	Α Ι	YDRO H			
Second Number :		1	Dι	Duct 7		Si	ingle Package	E	, H	YDRO I High Te	(IT for		
Indoor Unit		2	C	/T	8	Ger	General Ventilation			-			
		3	PAC		9		AWHP			-			
		4	R/	AC.	-		-			-			
Catego	Category		No.	Cap	acity	No.	Capacity	No.	Capacity	No.	Capacity		
			0		5K	4	15K	8	36K	С	76K		
	5.41	IITIV	1	7	7K	5	18K	9	42K	D	96K		

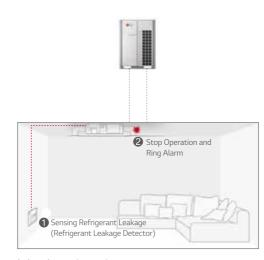
		3	P/	AC	9		AWHP			-	
		4	R/	AC.	-		-			-	
Catego	ory		No.	Cap	acity	No.	Capacity	No.	Capacity	No.	Capacity
			0	5K		4	15K	8	36K	С	76K
	B 41	IITI V	1	7	7K		18K	9	42K	D	96K
	IVI	MULTI V	2	9K		6	24K	Α	48K	-	-
			3	12K		7	28K	В	54K	-	-
Third		MULTI	0	5K		4	12K	8	20K	-	-
ımber : capacity			1	7K		5	14K	9	24K	-	-
of the	IV		2	8K		6	15K	Α	30K	-	-
indoor unit			3	9	ЭК	7	18K	В	36K	-	-
			0	ç	9K	4	24K	8	48K	-	-
	_	. ,	1	1	2K	5	30K	9	60K	-	-
	5	ingle	2	1	8K	6	36K	-	-	-	-
			3	21K		7	42K	-	-	-	-



# **Refrigerant Leakage Detection (Option Function)**

To meet the Global refrigerant leakage regulations, LG uses a refrigerant leakage detection kit. This detector senses refrigerant leakage and when the refrigerant concentration exceeds 6,000ppm it stops the indoor unit operation and also raises an alarm using a buzzer and sensor LED (The green and red LED lights blink simultaneously).

#### **Refrigerant Leakage Detection**



#### In Case of Leak Refrigerant





Environmental Pollution



<sup>\*</sup> Refrigerant leakage detector is an option accessory.

# **SMART**

#### INDOOR UNIT KEY FEATURES

# **WALL MOUNTED UNIT**

#### Wi-Fi Control

Control your air conditioners via Android or iOS smartphones. So the customer can always come home to comfort.

#### LG SmartThinQ

Search "LG SmartThinQ" on Google market or Appstore then download the app. 命





# **How it Works**

LG SmartThinQ

#### Easy Registration and Log-in

Follow the easy set-up steps that will activate SmartThinQ's impressive feature.



#### Wi-Fi Connectivity

Let's every member of your family choose their own preferred air conditioning temperature and fan speed, then save the settings in their app to run later. You can save the setting for each air conditioner as well.

#### **Multiple Devices**



Multi-Control



\* Can be controlled by multiple users, but not simultaneously

#### **ARTCOOL Mirror**





#### Standard







# **WALL MOUNTED UNIT**

# \*Plasmaster Ionizer\*\*LUS

#### Breathe easier with improved air quality

The Plasmaster Ioniser generates over 3 million plasma ions which filtrate the air in the indoor environment and inside the air conditioning unit itself. The Auto Cleaning function helps to minimise the formation of mould and bacteria on the heat exchanger.

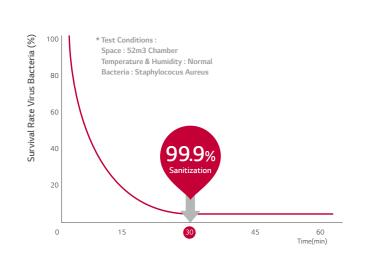
#### Filtration and Deodorisation



#### **Test Result**

#### **Sterilisation Performance Evaluations**

Plasmaster Ionizer+ reduces harmful microscopic particles by infusing the air passing through the air conditioner with over 3 millions ions.



#### Odor strength decrease in 60 minutes

An odor of strength 2 or less indicates that there is odor but no sense of displeasure (degree of odor permissible).



Odor strength reduce 3.6  $\implies$  1.5 / The Odor floating in the room as well as curtain and clothes.

# **Quick & Easy Installation**

LG air conditioners are designed for an easy and efficient installation, making it possible to install several units in a short period of time.

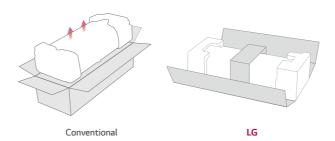
\* Specifications may vary for each model.

#### Concept

By reducing the manpower and time required for installation, it is now possible to install more units in less time.

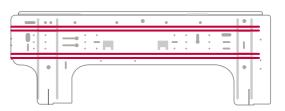
#### **How It Works**

#### One Simple Packing Box



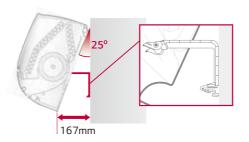
#### **Installation Plate Improvement**

LG's installation plate is larger and customised to reduce installation time.



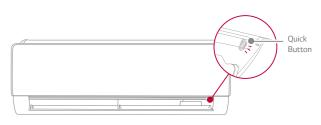
#### Installation Support Clip

A support clip creates adequate space between the wall and the unit for easier installation.



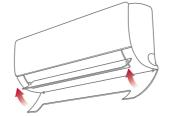
#### Quick button for running test

The test button is conveniently located and easy to find.



#### **Detachable Bottom Cover**

The air conditioner's bottom cover is detachable for easier installation and access.



# **ARTCOOL MIRROR**

ARNU05GSJR4 / ARNU07GSJR4 / ARNU09GSJR4 ARNU12GSJR4 / ARNU15GSJR4

ARNU18GSKR4 / ARNU24GSKR4



Model	Independent Uni	t		ARNU05GSJR4	ARNU07GSJR4	ARNU09GSJR4	ARNU12GSJR4	ARNU15GSJR4
C	Cooling		kW	1.6	2.2	2.8	3.6	4.5
Capacity	Heating		kW	1.8	2.5	3.2	4.0	5.0
Power Input	H/M/L		W	11/10/9	12/11/9	13/12/9	15 / 13 / 11	23 / 18 / 11
Power Supply			Ø/V/Hz	1 / 220~240 / 50	1 / 220~240 / 50	1 / 220~240 / 50	1 / 220~240 / 50	1 / 220~240 / 50
At a Data	Cooling (Hooring	11 (84 (1	m³/min	6.8 / 6.5 / 5.9	7.2 / 6.8 / 5.9	7.8 / 7.2 / 5.9	8.5 / 7.8 / 6.8	10.5 / 9.5 / 6.8
Airflow Rate	e Cooling / Heating	H/M/L	L/s	113 / 108 / 98	120 /113 / 98	130 / 120 / 98	142 / 130 / 113	175 / 158 / 113
Sound Pressure	2	H/M/L	dBA	30 / 29 / 28	32 / 30 / 28	34 / 32 / 28	37 / 34 / 30	42 / 39 / 32
Sound Power		H/M/L	dBA	54 / 53 / 52	54 / 53 / 52	55 / 54 / 52	55 / 54 / 53	58 / 56 / 54
Dimensions	Body	WxHxD	mm	837 × 308 × 192	837 × 308 × 192	837 × 308 × 192	837 × 308 × 192	837 × 308 × 192
Net Weight			kg	9.2	9.2	9.2	9.2	9.2
	Liquid		mm	6.35	6.35	6.35	6.35	6.35
Piping Connection	Gas	Gas		12.7	12.7	12.7	12.7	12.7
Connection	Drain	Drain I.D		16.0	16.0	16.0	16.0	16.0

- \* This product contains Fluorinated Greenhouse Gases. (R410A)
- 1) Nom. : Performance tested under AS/NZS 3823.1.4
- 2) Rated : Power input
- Note: 1. Capacities are based on the following conditions
  - Cooling : Indoor temp. 27°C (80.6°F) DB / 19°C (66.2°F) WB, Outdoor temp. 35°C (95°F) DB / 24°C (75.2°F) WB, Interconnecting piping length 7.5m, Level difference of zero Heating : Indoor temp. 20°C (68°F) DB / 15°C (59°F) WB, Outdoor temp. 7°C (44.6°F) DB / 6°C (42.8°F) WB, Interconnecting piping length 7.5m, Level difference of zero

  - 2. Due to our policy of innovation some specifications may be changed without notification
  - 3. I.D : 'Internal Diameter'

# **Accessories**

Model		ARNU05GSJR4	ARNU07GSJR4	ARNU09GSJR4	ARNU12GSJR4	ARNU15GSJR4				
	Simple (1 Contact Point with Case)	PDRYCB000								
Dry	2 Contact Point	PDRYCB400								
Contact	For Thermostat (On-Off / Mode / Fan Speed)	PDRYCB300								
	Modbus Communication	PDRYCB500								
EEV Kit for MULTI V Indoor		PRGK024A0								

	Wired Remote Controller											
Premium	Standard III	Standard II	Simple	Simple for Hotel	Wireless Remote Controller							
2517 000	0 1000	. S*a										
PREMTA000	PREMTB100 (White)	PREMTB001 (White)	PQRCVCL0QW (White)	PQRCHCA0QW (White)	PWLSSB21H							



Model	Independent Uni	t		ARNU18GSKR4	ARNU24GSKR4
C	Cooling		kW	5.6	7.1
Capacity	Heating		kW	6.3	7.5
Power Input	ower Input H/M/L		W	32 / 26 / 16	39 / 26 / 16
Power Supply			Ø/V/Hz	1 / 220~240 / 50	1 / 220~240 / 50
At all and a	Cooling / Harris	11 / 84 / 1	m³/min	14.0 / 12.0 / 10.5	15.2 / 12.7 / 10.5
Airflow Rate	Cooling / Heating	H/M/L	L/s	233 / 200 / 175	253 / 212 / 175
Sound Pressure	2	H/M/L	dBA	43 / 39 / 34	46 / 41 / 34
Sound Power		H/M/L	dBA	63 / 57 / 542	65 / 60 / 54
Dimensions	Body	WxHxD	mm	1,030 × 325 × 245	1,030 × 325 × 245
Net Weight			kg	13.4	13.4
	Liquid		mm	6.35	9.52
Piping Connection	Gas		mm	12.7	15.88
Connection	Drain	I.D	mm	16.0	16.0

- \* This product contains Fluorinated Greenhouse Gases. (R410A)
- 1) Nom. : Performance tested under AS/NZS 3823.1.4
- 2) Rated: Power input
- Note: 1. Capacities are based on the following conditions
  - Cooling: Indoor temp. 27°C (80.6°F) DB / 19°C (66.2°F) WB, Outdoor temp. 35°C (95°F) DB / 24°C (75.2°F) WB, Interconnecting piping length 7.5m, Level difference of zero Heating: Indoor temp. 20°C (68°F) DB / 15°C (59°F) WB, Outdoor temp. 7°C (44.6°F) DB / 6°C (42.8°F) WB, Interconnecting piping length 7.5m, Level difference of zero
  - 2. Due to our policy of innovation some specifications may be changed without notification
  - 3. I.D: 'Internal Diameter'

Model		ARNU18GSKR4	ARNU24GSKR4
	Simple (1 Contact Point with Case)	PDRYCB00	0
Dry	2 Contact Point	PDRYCB40	0
Contact	For Thermostat (On-Off / Mode / Fan Speed)	PDRYCB30	0
	Modbus Communication	PDRYCB50	0
EEV Kit for	MULTI V Indoor	PRGK024A	.0

	Wired Remote Controller										
Premium	Standard III	Standard II	Simple	Simple for Hotel	Wireless Remote Controller						
251 000	0 (1) (1)	- 37A									
PREMTA000	PREMTB100 (White)	PREMTB001 (White)	PQRCVCL0QW (White)	PQRCHCA0QW (White)	PWLSSB21H						

# **STANDARD**

**CEILING MOUNTED CASSETTE (4 Way)** 

ARNU05GSJN4 / ARNU07GSJN4 / ARNU09GSJN4 / ARNU12GSJN4 / ARNU15GSJN4 ARNU18GSKN4 / ARNU24GSKN4 / ARNU30GSVA4 / ARNU36GSVA4







Model	Independ	lent Unit		ARNU05GSJN4	ARNU07GSJN4	ARNU09GSJN4	ARNU12GSJN4	ARNU15GSJN4	ARNU18GSKIN4	ARNU24GSKIN4	ARNU30GSVA4	ARNU36GSVA4
C	Cooling		kW	1.6	2.2	2.8	3.6	4.5	5.6	7.1	8.8	10.4
Capacity	Heating		kW	1.8	2.5	3.2	4.0	5.0	6.3	7.5	9.4	10.8
Power Input	H/M/L		W	11/10/9	12/11/9	13/12/9	15/13/11	23 / 18 / 11	32 / 26 / 16	39 / 26 / 16	54 / 43 / 31	85 / 51 / 36
Power Sup	ply		Ø/V/Hz	1/220~240/50	1/220~240/50	1/220~240/50	1/220~240/50	1/220~240/50	1/220~240/50	1/220~240/50	1/220~240/50	1/220~240/50
Airflow	Cooling		m³/min	6.8 / 6.5 / 5.9	7.2 / 6.8 / 5.9	7.8 / 7.2 / 5.9	8.5 / 7.8 / 6.8	10.5 / 9.5 / 6.8	14.0 / 12.0 / 10.5	15.2 / 12.7 / 10.5	22.0 / 19.0 / 16.0	27.0 / 24.0 / 20.0
Rate	/ Heating	H/M/L	L/s	113 / 108 / 98	120 / 113 / 98	130 / 120 / 98	142/130/113	175 / 158 / 113	233 / 200 / 175	253/212/175	367/317/267	450 / 400 / 334
Sound Pre	ssure	H/M/L	dBA	30 / 29 / 28	32 / 30 / 28	34 / 32 / 28	37 / 34 / 30	42 / 39 / 32	43/ 39 / 34	46 / 41 / 34	49 / 44 / 42	52 / 47 / 43
Sound Pov	ver	H/M/L	dBA	54 / 53 / 52	54 / 53 / 52	55 / 54 / 52	55 / 54 / 53	58 / 56 / 54	63 / 57 / 52	65 / 60 / 54	61 / 58 / 55	63 / 60 / 57
Dimensions	Body	WxHxD	mm	818 x 316 x 189	975 x 354 x 209	975 x 354 x 209	1,190 x 346 x 265	1,190 x 346 x 265				
Net Weigh	nt		kg	8.4	8.4	8.4	8.4	8.4	12.2	12.2	116.6	16.6
	Liquid		mm	6.35	6.35	6.35	6.35	6.35	6.35	9.52	9.52	9.52
Piping Connection	Gas		mm	12.7	12.7	12.7	12.7	12.7	12.7	15.88	15.88	15.9
Corniccion	Drain	I.D	mm	16.0	16.0	16.0	16.0	16.0	16.0	16.0	16.0	16.0

- \* This product contains Fluorinated Greenhouse Gases. (R410A)
- 1) Nom. : Performance tested under AS/NZS 3823.1.4
- - Cooling : Indoor temp. 27°C (80.6°F) DB / 19°C (66.2°F) WB, Outdoor temp. 35°C (95°F) DB / 24°C (75.2°F) WB, Interconnecting piping length 7.5m, Level difference of zero - Heating : Indoor temp. 20°C (68°F) DB / 15°C (59°F) WB, Outdoor temp. 7°C (44.6°F) DB / 6°C (42.8°F) WB, Interconnecting piping length 7.5m, Level difference of zero
  - 2. Due to our policy of innovation some specifications may be changed without notification 3. I.D : ' Internal Diameter '

# Accessories

Model		ARNU05GSJR4	ARNU07GSJR4	ARNU09GSJR4	ARNU12GSJR4	ARNU15GSJR4	ARNU18GSKR4	ARNU24GSKR4	ARNU30GSVA4	ARNU36GSVA4
	Simple (1 Contact Point with Case)					PDRYCB000				
Dry	2 Contact Point					PDRYCB400				
Contact	For Thermostat (On-Off / Mode / Fan Speed)					PDRYCB300				
	Modbus Communication					PDRYCB500				
EEV Kit fo	EEV Kit for MULTI V Indoor		PRGK024A0						-	

		Wired Remote Controller			Wireless Remote Controller	
Premium	Standard III	Standard II	Simple	Simple for Hotel	Wheless Remote Controller	
2511 000 00	•	5-A			### ### ##############################	
PREMTA000	PREMTB100 (White)	PREMTB001 (White)	PQRCVCL0QW (White)	PQRCHCA0QW (White)	PWLSSB21H	

# **Compact Size**

INDOOR UNIT KEY FEATURES

The indoor unit has slim and compact dimensions to enable easier intallations into restricted spaces.



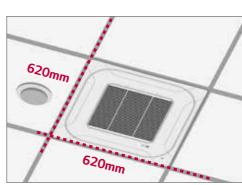
Capacity	Height
7.1 ~ 8.0kW	204mm
10.0kW	246mm
12.5 ~ 15kW	288mm

# 620 Panel - Compact and Stylish Design

- New 4 way cassette panel has adapted a unibody shape to help matching into the ceiling
- Panel size will fit into the ceiling tile

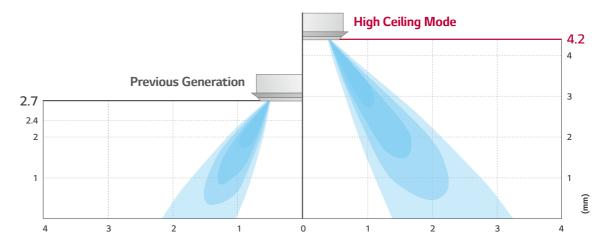






# **High Ceiling Mode**

High ceiling mode provides powerful cooling and heating up to 4.2m in height, from ceiling to floor.

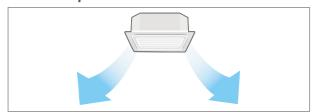


# **CEILING MOUNTED CASSETTE** (4 Way / 2 Way)

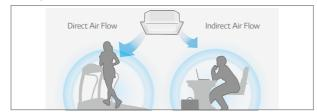
# **Independent Vane Control**

The Independent Vane Operation feature uses separate motors, making it possible to control all four vanes independently.

#### **All Vane Operation**

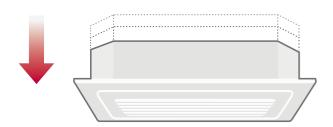


#### Independent Vane Control



# **Compact Size**

The indoor unit has slim and compact dimensions to make it easier to install into restricted spaces.

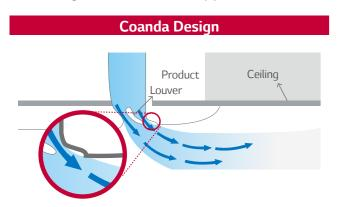


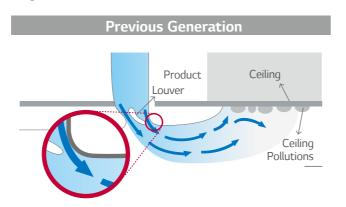
Capacity	Height
7.1 ~ 9.0kW	204mm
10.6kW	246mm
12.3 ~ 15.8kW	288mm
12.3 ~ 13.0KVV	200111111

<sup>\*</sup> Length Width: 840 x 840mm

# **Reduce Ceiling Pollution**

Coanda design of the air outlet can help prevent contamination of the ceiling.



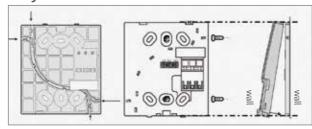


# **Flexible Connection**

Flexible connection of remote controller.

- Group control: 1 remote controller up to 16 indoor units. / Second remote control: 2 remote controllers to 1 indoor unit.

#### Easy & Solid Attachment to the Wall

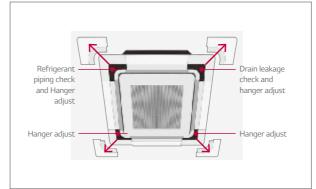




#### **Convenient Panel Installation**

The detachable corner design makes it easy to adjust the hanger during installation and to check for leakages in the drain connection pipe.

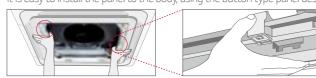
#### **Detachable Corner Design**



#### Drain leakage check

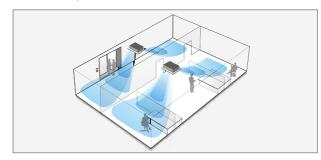


is easy to install the panel to the body using the button type panel design



# 2 Way air flow with reduced temperature variation

2 Way cassette is suitable for narrow type spaces such as office / hotel / dormitory corridor, it provides thermal comfort with reduced temperature variation.





# **CEILING MOUNTED CASSETTE (1 Way)**

#### INDOOR UNIT SPECIFICATION

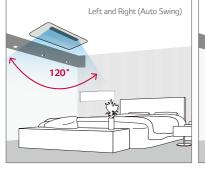
# 4 WAY MOUNTED CASSETTE (570 x 570)

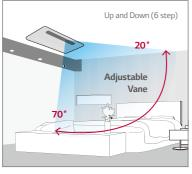
ARNU05GTRB4 / ARNU07GTRB4 / ARNU09GTRB4 / ARNU12GTRB4
ARNU15GTQB4 / ARNU18GTQB4 / ARNU21GTQB4

# 6-Step Vane Control

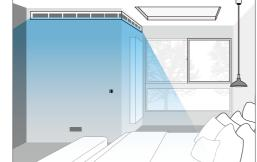
There are 6 different steps to control the air flow direction. Also the 1 way cassette has a vane to move auto swing between left and right 120 degrees.

#### Moving Air Flow 1 Way cassette





Fixed Air Flow Duct system

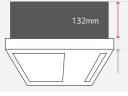


# **Minimised Height**

LG 1 Way cassette is less affected by installation environment. LG 1 Way cassette height is 132mm and the duct is 190mm, so it can be the ideal solution for installation in a limited space.

#### Size Comparison

•			(Unit : mm)
	LG	A Company	B Company
1 Way Cassette	132	215	230
Duct	190	200	200

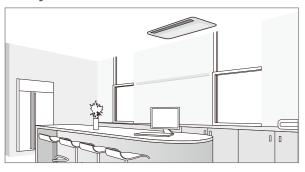




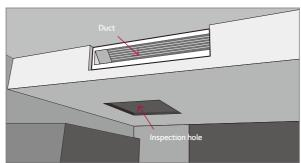
# Flexible Installation

The access for inspection 1 Way Cassette does not require additional inspection hole.

#### 1 Way cassette









Model	Independent Un	nit		ARNU05GTRB4	ARNU07GTRB4	ARNU09GTRB4	ARNU12GTRB4	ARNU15GTQB4	ARNU18GTQB4	ARNU21GTQB4
C	Cooling		kW	1.6	2.2	2.8	3.6	4.5	5.6	6.0
Capacity	Heating		kW	1.8	2.5	3.2	4.0	5.0	6.3	6.8
Power Input	Cooling / Heating		W	13	13	14	17	24	25	28
Power Supply	y		Ø/V/Hz	1 / 220~240 / 50	1 / 220~240 / 50	1 / 220~240 / 50	1 / 220~240 / 50	1 / 220~240 / 50	1 / 220~240 / 50	1 / 220~240 / 50
A: D	Continue (III and in a	11 / 84 / 1	m³/min	7.5 / 7.0 / 6.6	7.5 / 7.0 / 6.6	8.0 / 7.5 / 7.1	8.7 / 8.0 / 7.0	11.0 / 10.0 / 9.3	11.2 / 11.0 / 10.0	12.0 / 11.1 / 9.4
AITHOW Rate	Cooling / Heating H	H/M/L	L/s	125 / 117 / 110	125 / 117 / 110	134 / 125 / 118	145 / 134 / 117	183 / 137 / 115	187 / 183 / 137	200 / 185 / 157
Sound Pressu	ure	H/M/L	dBA	29 / 27 / 26	29 / 27 / 26	30 / 29 / 27	32 / 30 / 27	36 / 34 / 32	37 / 35 / 34	40 / 38 / 34
Sound Power	r	H/M/L	dBA	45 / 43 / 42	45 / 43 / 42	46 / 43 / 42	48 / 46 / 43	50 / 48 / 46	51 / 50 / 46	53 / 51 / 46
Dimensions	sions Body WxHxD mm		mm	570 x 214 x 570	570 x 256 x 570	570 x 256 x 570	570 x 256 x 570			
Net Weight	Net Weight kg		kg	12.6	12.6	13.7	13.7	15.0	15.0	15.0
	Liquid	uid mm		6.35	6.35	6.35	6.35	6.35	6.35	9.52
Piping Connection	Gas m		mm	12.7	12.7	12.7	12.7	12.7	12.7	15.88
Connection	Drain	I.D	mm	25.0	25.0	25.0	25.0	25.0	25.0	25.0
	Model			PT-UQC						
Decoration	Color (RAL Code)			Morning Fog (RAL 120-4)						
Panel 1	Dimensions	WxHxD	mm	700 x 22 x 700						
	Weight		kg	3.0	3.0	3.0	3.0	3.0	3.0	3.0
	Model			PT-QCHW0						
Decoration	Color (RAL Code)			Morning Fog (RAL 120-4)						
Panel 2	Dimensions	WxHxD	mm	620 x 35 x 620						
	Weight		kg	3.1	3.1	3.1	3.1	3.1	3.1	3.1

 $<sup>\</sup>ensuremath{^{\star}}$  This product contains Fluorinated Greenhouse Gases. (R410A)

Model	Model		ARNU07GTRB4	ARNU09GTRB4	ARNU12GTRB4	ARNU15GTQB4	ARNU18GTQB4	ARNU21GTQB4
	Simple (1 Contact Point with Case)				PDRYCB000			
Dry	2 Contact Point				PDRYCB400			
Contact	For Thermostat (On-Off / Mode / Fan Speed)				PDRYCB300			
	Modbus Communication				PDRYCB500			
Front Pan	el				PT-UQC			
EEV Kit for MULTI V Indoor		PRGK024A0 -						

		Wired Remote Controller		Wireless Remote Controller	
Premium	Standard III	Standard II	Simple	Simple for Hotel	Wireless Remote Controller
251 1 000	0000	. S.			THE PARTY OF THE P
PREMTA000	PREMTB100 (White)	PREMTB001 (White)	PQRCVCLOQW (White)	PQRCHCA0QW (White)	PWLSSB21H

<sup>1)</sup> Nom.: Performance tested under AS/NZS 3823.1.4
Note: 1. Capacities are based on the following condition

<sup>2)</sup> Rated: Power input

<sup>-</sup> Cooling : Indoor temp. 27°C (80.6°F) DB / 19°C (66.2°F) WB, Outdoor temp. 35°C (95°F) DB / 24°C (75.2°F) WB, Interconnecting piping length 7.5m, Level difference of zero - Heating : Indoor temp. 20°C (68°F) DB / 15°C (59°F) WB, Outdoor temp. 7°C (44.6°F) DB / 6°C (42.8°F) WB, Interconnecting piping length 7.5m, Level difference of zero

<sup>2.</sup> Due to our policy of innovation some specifications may be changed without notification 3. I.D: 'Internal Diameter'

# **4 WAY CASSETTE** (840 x 840)

INDOOR UNIT SPECIFICATION

# **2 WAY CASSETTE**

ARNU09GTSA4 / ARNU12GTSA4 ARNU18GTSA4 / ARNU24GTSA4





Model	Independent Un	it		ARNU24GTPA4	ARNU28GTPA4	ARNU30GTPA4	ARNU36GTNA4	ARNU42GTMA4	ARNU48GTMA4	ARNU54GTMA4
C	Cooling		kW	7.1	8.2	9.0	10.6	12.3	14.1	15.8
Capacity	Heating kW		kW	8.0	9.2	10.0	11.9	13.8	15.9	18.0
Power Input	Cooling / Heating		W	31	40	40	70	104	120	135
Power Suppl	y		Ø/V/Hz	1 / 220~240 / 50	1 / 220~240 / 50	1 / 220~240 / 50	1 / 220~240 / 50	1 / 220~240 / 50	1 / 220~240 / 50	1 / 220~240 / 50
A:- () . D	Carlina (Hanisa	11/84/1	m³/min	17.0 / 15.0 / 13.0	19.0 / 16.0 / 14.0	24.3 / 22.8 / 19.5	25.0 / 21.0 / 19.0	30.0 / 27.0 / 24.0	31.0 / 29.0 / 27.0	34.0 / 32.0 / 27.0
Airtiow Rate	Cooling / Heating	H/M/L	L/s	283 / 250 / 217	317 / 267 / 233	405 / 380 / 325	417 / 350 / 317	500 / 450 / 400	517 / 483 / 450	567 / 533 / 450
Sound Pressi	ure	H/M/L	dBA	36 / 34 / 31	39 / 35 / 33	40 / 36 / 33	43 / 40 / 37	44 / 41 / 38	46 / 43 / 41	50 / 48 / 44
Sound Power	r	H/M/L	dBA	46 / 44 / 43	52 / 46 / 44	58 / 57 / 54	56 / 53 / 51	58 / 55 / 50	60 / 56 / 55	60 / 58 / 55
Dimensions	ensions Body WxHxD mm		mm	840 x 204 x 840	840 x 204 x 840	840 x 204 x 840	840 x 246 x 840	840 x 288 x 840	840 x 288 x 840	840 x 288 x 840
Net Weight			kg	20.8	20.8	20.8	23.5	25.6	25.6	26.5
	Liquid	iquid mm		9.52	9.52	9.52	9.52	9.52	9.52	9.52
Piping Connection	Gas		mm	15.88	15.88	15.88	15.88	15.88	15.88	15.88
Connection	Drain	I.D	mm	25.0	25.0	25.0	25.0	25.0	25.0	25.0
	Model			PT-UMC1						
Decoration	Color (RAL Code)			Morning Fog (RAL 120-4)						
Panel 1	Dimensions	WxHxD	mm	950 x 25 x 950						
	Weight		kg	5.6	5.6	5.6	5.6	5.6	5.6	5.6
	Model			PT-MCHW0						
Decoration	Color (RAL Code)			Morning Fog (RAL 120-4)						
Panel 2	Dimensions	WxHxD	mm	950 x 35 x 950						
	Weight		kg	6.3	6.3	6.3	6.3	6.3	6.3	6.3

<sup>\*</sup> This product contains Fluorinated Greenhouse Gases. (R410A)

1) Nom. : Performance tested under AS/NZS 3823.1.4

2) Rated : Power input

Note: 1. Capacities are based on the following conditions

- Cooling : Indoor temp. 27°C (80.6°F) DB / 19°C (66.2°F) WB, Outdoor temp. 35°C (95°F) DB / 24°C (75.2°F) WB, Interconnecting piping length 7.5m, Level difference of zero Heating : Indoor temp. 20°C (68°F) DB / 15°C (59°F) WB, Outdoor temp. 7°C (44.6°F) DB / 6°C (42.8°F) WB, Interconnecting piping length 7.5m, Level difference of zero
- 2. Due to our policy of innovation some specifications may be changed without notification 3. l.D: 'Internal Diameter'

# Accessories

Model		ARNU24GTPA4	ARNU28GTPA4	ARNU30GTPA4	ARNU36GTNA4	ARNU42GTMA4	ARNU48GTMA4	ARNU54GTMA4
	Simple (1 Contact Point with Case)				PDRYCB000			
Dry	2 Contact Point				PDRYCB400			
Contact	For Thermostat (On-Off / Mode / Fan Speed)				PDRYCB300			
	Modbus Communication				PDRYCB500			
Front Pan	Front Panel				PT-UMC1			

		Wired Remote Controller		Wireless Remote Controller	
Premium	Standard III	Standard II	Simple	Simple for Hotel	wheless remote controller
25112200	0000	- STA			THE STATE OF THE S
PREMTA000	PREMTB100 (White)	PREMTB001 (White)	PQRCVCL0QW (White)	PQRCHCA0QW (White)	PWLSSB21H



Model	Independent Unit			ARNU09GTSA4	ARNU12GTSA4	ARNU18GTSA4	ARNU24GTSA4
C	Cooling		kW	2.8	3.6	5.6	7.1
Capacity	Heating		kW	3.2	4.0	6.3	8.0
Power Input	Cooling / Heating		W	16	18	19	31
Power Supply			Ø/V/Hz	1 / 220~240 / 50	1 / 220~240 / 50	1 / 220~240 / 50	1 / 220~240 / 50
Ai-fla Data	Cooling / Heating	11/84/1	m³/min	10.8 / 9.8 / 9.1	11.1 / 10.3 / 9.1	11.8 / 10.8 / 9.8	14.5 / 12.4 / 10.3
Airflow Rate		H/M/L	L/s	167 / 163 /152	185 / 172 / 152	197 / 180 / 163	242 / 2.7 / 172
Sound Pressure		H/M/L	dBA	33 / 31 / 29	34 / 32 / 29	35 / 33 / 31	40 / 37 / 33
Sound Power		H/M/L	dBA	42 / 40 / 38	43 / 41 / 39	44 / 43 / 41	49 / 46 / 41
Dimensions	Body	WxHxD	mm	830 × 225 × 600	830 × 225 × 600	830 × 225 × 600	830 × 225 × 600
Net Weight			kg	18.1	18.1	18.1	18.1
	Liquid		mm	6.35	6.35	6.35	9.52
Piping Connection	Gas		mm	12.7	12.7	12.7	15.88
	Drain	I.D	mm	25.0	25.0	25.0	25.0
	Model			PT-USC	PT-USC	PT-USC	PT-USC
Decoration	Color			Morning Fog (RAL 120-4)	Morning Fog (RAL 120-4)	Morning Fog (RAL 120-4)	Morning Fog (RAL 120-4
Panel	Dimensions	WxHxD	mm	1,100 x 28 x 690	1,100 x 28 x 690	1,100 x 28 x 690	1,100 x 28 x 690
	Weight	Weight		4.65	4.65	4.65	4.65

- \* This product contains Fluorinated Greenhouse Gases. (R410A)
- 1) Nom. : Performance tested under AS/NZS 3823.1.4
- 2) Rated : Power input
- Note: 1. Capacities are based on the following conditions
  - Cooling: Indoor temp. 27°C (80.6°F) DB / 19°C (66.2°F) WB, Outdoor temp. 35°C (95°F) DB / 24°C (75.2°F) WB, Interconnecting piping length 7.5m, Level difference of zero Heating: Indoor temp. 20°C (68°F) DB / 15°C (59°F) WB, Outdoor temp. 7°C (44.6°F) DB / 6°C (42.8°F) WB, Interconnecting piping length 7.5m, Level difference of zero
  - Heating: Indoor temp. 20°C (68°F) DB / 15°C (59°F) WB, Outdoor temp. 7°C (44.6°F) DB / 6°C (42.8°F) WB, Interconnecting piping length 7.5m, Level difference of zero 2. Due to our policy of innovation some specifications may be changed without notification
- 3. I.D : 'Internal Diameter'

Model		ARNU09GTSA4	ARNU12GTSA4	ARNU18GTSA4	ARNU24GTSA4			
	Simple (1 Contact Point with Case)		PDRYCB	000				
Dry	2 Contact Point	PDRYCB400						
	For Thermostat (On-Off / Mode / Fan Speed)	PDRYCB300						
	Modbus Communication	PDRYCB500						
Front Pan	nel	PT-USC						
EEV Kit fo	or MULTI V Indoor	PRGKO	)24A0		-			

		Wireless Remote Controller			
Premium	Standard III	Standard II	Simple	Simple for Hotel	vvireless Remote Controller
25-1 000 000 000 000 000 000	000	- 37A			
PREMTA000	PREMTB100 (White)	PREMTB001 (White)	PQRCVCL0QW (White)	PQRCHCA0QW (White)	PWLSSB21H

# **1 WAY CASSETTE**

INDOOR UNIT KEY FEATURES

# **CEILING CONCEALED DUCT**

ARNU07GTUB4 / ARNU09GTUB4 / ARNU12GTUB4
ARNU18GTTB4 / ARNU24GTTB4



Model	Independent Unit	:		ARNU07GTUB4	ARNU09GTUB4	ARNU12GTUB4	ARNU18GTTB4	ARNU24GTTB4
C	Cooling		kW	2.2	2.8	3.6	5.6	7.1
Capacity	Heating		kW	2.5	3.2	4.0	6.3	7.1
Power Input	Cooling / Heating		W	20	22	24	38	51
Power Supply			Ø/V/Hz	1 / 220~240 / 50	1 / 220~240 / 50	1 / 220~240 / 50	1 / 220~240 / 50	1 / 220~240 / 50
Airflow Rate	Cooling (Hooring	H/M/L	m³/min	8.2 / 7.3 / 6.4	9.2 / 8.6 / 8.2	10.0 / 9.2 / 8.2	13.3 / 12.1 / 10.9	14.6 / 13.3 / 11.5
	Cooling / Heating	H / IVI / L	L/s	137 / 122 / 107	153 / 143 / 137	167 / 153 / 137	222 / 202 / 182	243 / 222 / 192
Sound Pressure	Sound Pressure H / M / L			32 / 29 / 25	35 / 34 / 32	38 / 35 / 32	40 / 37 / 35	43 / 40 / 36
Sound Power		H/M/L	dBA	47 / 44 / 41	50 / 48 / 47	52 / 50 / 47	56 / 51 / 48	59 / 53 / 50
Dimensions	Body	WxHxD	mm	860 x 132 x 450	860 x 132 x 450	860 x 132 x 450	1,180 x 132 x 450	1,180 x 132 x 450
Net Weight			kg	13.6	13.6	13.6	15.6	15.6
	Liquid		mm	6.35	6.35	6.35	6.35	9.52
Piping Connection	Gas		mm	12.7	12.7	12.7	12.7	15.88
	Drain	I.D	mm	25.0	25.0	25.0	25.0	25.0
	Model			PT-UUC (Grill)	PT-UUC (Grill)	PT-UUC (Grill)	PT-UTC (Grill)	PT-UTC (Grill)
Decoration	Color (RAL Code)			Noble White (RAL 110-1)	Noble White (RAL 110-1			
Panel	Dimensions	WxHxD	mm	1,100 x 34 x 500	1,100 x 34 x 500	1,100 x 34 x 500	1,420 x 34 x 500	1,420 x 34 x 500
	Weight		kg	4.6	4.6	4.6	5.5	5.5

<sup>\*</sup> This product contains Fluorinated Greenhouse Gases. (R410A)

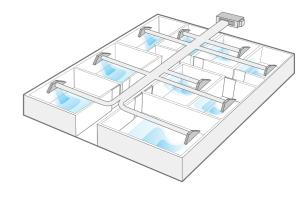
# Accessories

Model		ARNU07GTUB4	ARNU09GTUB4	ARNU12GTUB4	ARNU18GTTB4	ARNU24GTTB4		
	Simple (1 Contact Point with Case)			PDRYCB000				
Dry	2 Contact Point	PDRYCB400						
Contact	For Thermostat (On-Off / Mode / Fan Speed)	PDRYCB300						
	Modbus Communication							
Front Par	nel	PT-UUC (Grill)			PT-UTC	(Grill)		
EEV Kit fo	or MULTI V Indoor		PRGK024A0					

	Wired Remote Controller								
Premium	Standard III	Standard II	Simple	Simple for Hotel	Wireless Remote Controller				
2012200	0000	374			TEST				
PREMTA000	PREMTB100 (White)	PREMTB001 (White)	PQRCVCL0QW (White)	PQRCHCA0QW (White)	PWLSSB21H				

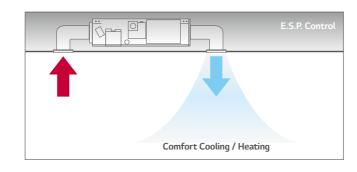
# **Operation for Multiple Rooms**

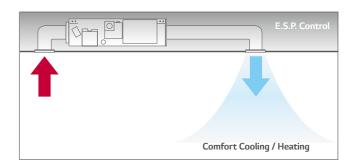
Using a spiral duct (embedded or flexible type) and stream chamber, it is possible to operate cooling / heating for several rooms simultaneously.



# E.S.P. (External Static Pressure) Control

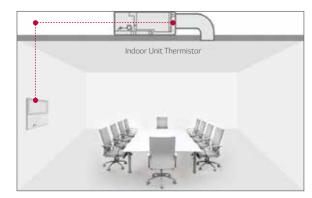
E.S.P. control function can make air volume adjustments easily with remote controller. The BLDC motor can control fan speed and air volume regardless of the external static pressure. No additional accessories are necessary to control air flow.





# **Two Thermistors Control**

The indoor temperature can be checked using the thermistors in the remote controller as well as from the indoor unit. There may be a significant difference between ceiling and floor air temperature. Two thermistors can optimise indoor air temperature for a more comfortable environment.



 $Compares \ temperatures \ sensed \ from \ different \ positions, \ and \ automatically \ selects \ the \ optimum \ temperature \ for \ users.$ 

Remote Controller Thermistor

<sup>1)</sup> Nom. : Performance tested under AS/NZS 3823.1.4

<sup>2)</sup> Rated : Power input

Note: 1. Capacities are based on the following conditions

<sup>-</sup> Cooling: Indoor temp. 27°C (80.6°F) DB / 19°C (66.2°F) WB, Outdoor temp. 35°C (95°F) DB / 24°C (75.2°F) WB, Interconnecting piping length 7.5m, Level difference of zero

<sup>-</sup> Heating : Indoor temp. 20°C (68°F) DB / 15°C (59°F) WB, Outdoor temp. 7°C (44.6°F) DB / 6°C (42.8°F) WB, Interconnecting piping length 7.5m, Level difference of zero

<sup>2.</sup> Due to our policy of innovation some specifications may be changed without notification

<sup>3.</sup> I.D : 'Internal Diameter '

# **CEILING CONCEALED DUCT**


INDOOR UNIT SPECIFICATION

# MID / HIGH STATIC

ARNU07GM1A4 / ARNU09GM1A4 / ARNU12GM1A4 ARNU15GM1A4 / ARNU18GM1A4 / ARNU24GM1A4

# **Compact Height**

New mid-static ducts provide ideal solution for installation in limited space.



# Flexible Installation (Low Static Duct Only)

The new low static duct allows the air intake from the rear or bottom installation condition.

New Low Static Duct	Previous Generation
Air intake at the rear or bottom	Air intake at the only rear
	1



Model	Independent l	Jnit		ARNU07GM1A4	ARNU09GM1A4	ARNU12GM1A4	ARNU15GM1A4	ARNU18GM1A4	ARNU24GM1A4
C	Cooling		kW	2.2	2.8	3.6	4.5	5.6	7.1
Capacity	Heating		kW	2.5	3.2	4.0	5.0	6.3	8.0
Power Input	Cooling / Heating		W	39	40	46	67	85	91
Power Supply	y		Ø/V/Hz	1 / 220~240 / 50	1 / 220~240 / 50	1 / 220~240 / 50	1 / 220~240 / 50	1 / 220~240 / 50	1 / 220~240 / 50
A:-0 - D	Cooling / Heating H / M	11 / 84 / 1	m³/min	9.0 / 7.5 / 6.0	9.5 / 7.5 / 6.0	11.0 / 9.0 / 7.0	16.0 / 12.0 / 9.0	17.0 / 14.5 / 12.0	19.0 / 16.0 / 14.0
Airtiow Rate		H/W/L	L/s	150 / 125 / 100	158 / 125 /100	183 / 150 / 117	267 / 200 / 150	283 / 242 / 200	317 / 267 / 14.0
External Stat	tic Pressure	Min ~ Max	mmAq(Pa)	2(20) ~ 15(147)	2(20) ~ 15(147)	2(20) ~ 15(147)	2(20) ~ 15(147)	2(20) ~ 15(147)	2(20) ~ 15(147)
Sound Pressi	ure	H/M/L	dBA	26/24/23	27 / 25 / 23	27 / 25 / 23	30 / 27 / 23	31 / 28 / 25	32 / 29 / 26
Sound Power	r	H/M/L	dBA	55 / 54 / 51	55 / 54 / 52	56 / 54 / 52	59 / 57 / 55	59 / 57 / 55	59 / 58 / 56
Dimensions	Body	WxHxD	mm	900 × 270 × 700	900 × 270 × 700	900 × 270 × 700	900 × 270 × 700	900 × 270 × 700	900 × 270 × 700
Net Weight			kg	25.5	25.5	25.5	25.5	25.5	26.5
	Liquid		mm	6.35	6.35	6.35	6.35	6.35	9.52
Piping Connection	Gas		mm	12.7	12.7	12.7	12.7	12.7	15.88
Connection	Drain	I.D	mm	25.0	25.0	25.0	25.0	25.0	25.0
Drain Pump				In-built	In-built	In-built	In-built	In-built	In-built

- \* This product contains Fluorinated Greenhouse Gases. (R410A)
- 1) Nom. : Performance tested under AS/NZS 3823.1.4
- 2) Rated : Power input
- Note: 1. Capacities are based on the following conditions
  - Cooling: Indoor temp. 27°C (80.6°F) DB / 19°C (66.2°F) WB, Outdoor temp. 35°C (95°F) DB / 24°C (75.2°F) WB, Interconnecting piping length 7.5m, Level difference of zero Heating: Indoor temp. 20°C (68°F) DB / 15°C (59°F) WB, Outdoor temp. 7°C (44.6°F) DB / 6°C (42.8°F) WB, Interconnecting piping length 7.5m, Level difference of zero
- 2. Due to our policy of innovation some specifications may be changed without notification
- 3. I.D : ' Internal Diameter '
- 4. The Sound Pressure test condition is based on 50 Pa for middle static duct.

Model		ARNU07GM1A4	ARNU09GM1A4	ARNU12GM1A4	ARNU15GM1A4	ARNU18GM1A4	ARNU24GM1A4				
	Simple (1 Contact Point with Case)			PDRYC	CB000						
Dry	2 Contact Point		PDRYCB400								
Contact	For Thermostat (On-Off / Mode / Fan Speed)	PDRYCB300									
	Modbus Communication	PDRYCB500									
EEV Kit fo	or MULTI V Indoor	PRGK024A0					-				
IR Receive	er	PWLRVN000									

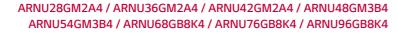
			Wired Remote Controller			Wireless Remote Controller
-	Premium	Standard III	Standard II	Simple	Simple for Hotel	Wileless Remote Controller
	25:1 (0.00 to 0.00)	0 00	- STA		12 12 7 12 • 10 • 10	
	PREMTA000	PREMTB100 (White)	PREMTB001 (White)	PQRCVCL0QW (White)	PQRCHCA0QW (White)	PWLSSB21H

# MID / HIGH STATIC

#### INDOOR UNIT SPECIFICATION

# **LOW STATIC**

ARNU05GL1G4 / ARNU07GL1G4 / ARNU09GL1G4







Model	Indepen	dent Unit	t	ARNU28GM2A4	ARNU36GM2A4	ARNU42GM2A4	ARNU48GM3B4	ARNU54GM3B4	ARNU68GB8K4	ARNU76GB8K4	ARNU96GB8K4	
C	Cooling		kW	8.2	10.6	12.3	14.1	15.8	20	22.4	28.0	
Capacity	Heating		kW	9.2	11.9	13.8	15.9	18.0	22.5	25.2	31.5	
Power Input	Cooling / Heating		W	123	184	231	172	260	621	747	800	
Power Supp	ly		Ø/V/Hz	1/220~240/50	1 / 220~240 / 50	1 / 220~240 / 50	1/220~240/50	1 / 220~240 / 50	1/220~240/50	1/220~240/50	1 / 220~240 / 50	
A: 0	Cooling / Heating			m³/min	28.0 / 24.0 / 21.0	32.0 / 28.0 / 24.0	38.0 / 33.0 / 28.0	40.0 / 34.0 / 28.0	50.0 / 45.0 / 40.0	55.2 / 46.8 / 46.8	60.0 / 50.0 / 50.0	72.0 / 64.0 / 64.0
Airflow Rate			L/s	467 / 400 / 350	533 / 467 / 400	633 / 550 / 467	667 / 567 / 467	833 / 750 / 667	917 / 780 / 780	1,000 / 833 / 833	1,200 / 1,067 / 1,067	
External Sta Pressure	atic	Min ~ Max	Pa	39 ~ 176	39 ~ 176	39 ~ 176	39 ~ 200	39 ~ 200	118 ~ 245	59 ~ 245	59 ~ 245	
Sound Press	sure	H/M/L	dBA	38 / 36 / 35	40/38/36	42 / 41 / 39	41 / 38 / 32	42 / 41 / 40	44/43/43	45 / 41 / 40	47 / 42 / 41	
Sound Powe	er	H/M/L	dBA	59/57/55	60 / 59 / 57	62/61/60	63 / 60 / 59	66 / 64 / 62	-	70 / 68 / 68	72 / 69 / 68	
Dimensions	Body	WxHxD	mm	1,250 × 270 × 700	1,250 × 270 × 700	1,250 × 270 × 700	1,250 × 360 × 700	1,250 × 360 × 700	1,562 x 460 x 688	1,562 x 460 x 688	1,562 x 460 x 688	
Net Weight			kg	38.0	38.0	39.5	44.0	44.0	87.0	87.0	87.0	
	Liquid		mm	9.52	9.52	9.52	9.52	9.52	9.52	9.52	9.52	
Piping Connection	Gas	Gas mm		15.88	15.88	15.88	15.88	19.05	19.05	19.05	22.2	
	Drain	I.D	mm	25.0	25.0	25.0	25.0	25.0	25.0	25.0	25.0	
Drain Pump				In-built	In-built	In-built	In-built	In-built	In-built	In-built	In-built	

- \* This product contains Fluorinated Greenhouse Gases. (R410A)
- 1) Nom. : Performance tested under AS/NZS 3823.1.4
- 2) Rated : Power input
- Note: 1. Capacities are based on the following conditions
  - Cooling: Indoor temp. 27°C (80.6°F) DB / 19°C (66.2°F) WB, Outdoor temp. 35°C (95°F) DB / 24°C (75.2°F) WB, Interconnecting piping length 7.5m, Level difference of zero Heating: Indoor temp. 20°C (68°F) DB / 15°C (59°F) WB, Outdoor temp. 7°C (44.6°F) DB / 6°C (42.8°F) WB, Interconnecting piping length 7.5m, Level difference of zero
  - Due to our policy of innovation some specifications may be changed without notification
  - 3. I.D : 'Internal Diameter '
  - 4. The Sound Pressure test condition is based on 50 Pa for middle static duct.

# Accessories

Model		ARNU28GM2B4 ARNU36GM2B4 ARNU42GM2B4 ARNU48GM3B4 ARNU54GM3B4 ARNU76GB8B4	ARNU96GB8B4				
	Simple (1 Contact Point with Case)	PDRYCB000					
Dry	2 Contact Point	PDRYCB400					
Contact	For Thermostat (On-Off / Mode / Fan Speed)	PDRYCB300					
	Modbus Communication	PDRYCB500					
EEV Kit fo	or MULTI V Indoor						
IR Receive	er	PWLRVN000					

	Wireless Remote Controller				
Premium	Standard III	Standard II	Simple	Simple for Hotel	Wireless Remote Controller
20112200	0000	37,		8	
PREMTA000	PREMTB100 (White)	PREMTB001 (White)	PQRCVCL0QW (White)	PQRCHCA0QW (White)	PWLSSB21H



Model	Independent Un	it		ARNU05GL1G4	ARNU07GL1G4	ARNU09GL1G4
C	Cooling		kW	1.7	2.2	2.8
Capacity	Heating		kW	1.9	2.5	3.2
Power Input	Cooling / Heating		W	29	31	39
Power Supply	y		Ø/V/Hz	1 / 220~240 / 50	1 / 220~240 / 50	1 / 220~240 / 50
At all and a	Carlina / Handina	11 / 84 / 1	m³/min	6.7 / 6.2 / 5.5	7.5 / 6.5 / 5.5	9.0 / 7.0 / 5.5
Airtiow Rate	Cooling / Heating	H/M/L	L/s	112 / 103 / 92	125 / 108 / 92	150 / 117 / 92
External Stat	tic Pressure	Min ~ Max	mmAq(Pa)	0(0) ~ 5(49)	0(0) ~ 5(49)	0(0) ~ 5(49)
Sound Pressi	ure	H/M/L	dBA	25 / 24 / 22	26 / 24 / 22	28 / 25 / 22
Sound Power	r	H/M/L	dBA	48 / 46 / 45	50 / 47 / 45	53 / 49 / 45
Dimensions	Body	WxHxD	mm	700 x 190 x 700	700 x 190 x 700	700 x 190 x 700
Net Weight			kg	17.5	17.5	17.5
Liquid			mm	6.35	6.35	6.35
Piping Connection	Gas		mm	12.7	12.7	12.7
Connection	Drain	I.D	mm	25.4	25.4	25.4
Drain Pump				In-built	In-built	In-built

- \* This product contains Fluorinated Greenhouse Gases. (R410A)
- 1) Nom. : Performance tested under AS/NZS 3823.1.4
- 2) Rated : Power input
- Note: 1. Capacities are based on the following conditions
  - Cooling : Indoor temp. 27°C (80.6°F) DB / 19°C (66.2°F) WB, Outdoor temp. 35°C (95°F) DB / 24°C (75.2°F) WB, Interconnecting piping length 7.5m, Level difference of zero Heating : Indoor temp. 20°C (68°F) DB / 15°C (59°F) WB, Outdoor temp. 7°C (44.6°F) DB / 6°C (42.8°F) WB, Interconnecting piping length 7.5m, Level difference of zero
  - 2. Due to our policy of innovation some specifications may be changed without notification
  - 3. I.D : 'Internal Diamete
  - 4. The Sound Pressure test condition is based on 50 Pa for middle static duct.

Model		ARNU05GL1G4	ARNU07GL1G4	ARNU09GL1G4	
	Simple (1 Contact Point with Case)		PDRYCB000		
Dry	2 Contact Point		PDRYCB400		
Contact	For Thermostat (On-Off / Mode / Fan Speed)		PDRYCB300		
	Modbus Communication		PDRYCB500		
EEV Kit f	or MULTI V Indoor	PRGK024A0			
IR Receiv	er		PWLRVN000		

		Wired Remote Controller			Wireless Remote Controller
Premium	Standard III	Standard II	Simple	Simple for Hotel	Wireless Remote Controller
251 000 0 0	0000	- STA	12 (20 ° ) 12 (20 ° )		E TO
PREMTA000	PREMTB100 (White)	PREMTB001 (White)	PQRCVCL0QW (White)	PQRCHCA0QW (White)	PWLSSB21H

# **LOW STATIC**

INDOOR UNIT SPECIFICATION

# **LOW STATIC - SHORT DEPTH**

ARNU05GL4G4 / ARNU07GL4G4 / ARNU09GL4G4 / ARNU12GL5G4 ARNU15GL5G4 / ARNU18GL5G4 / ARNU24GL5G4

ARNU12GL2G4 / ARNU15GL2G4 / ARNU18GL2G4 ARNU21GL3G4 / ARNU24GL3G4



Model	Independent Unit	t		ARNU12GL2G4	ARNU15GL2G4	ARNU18GL2G4	ARNU21GL3G4	ARNU24GL3G4
C	Cooling		kW	3.6	4.5	5.6	6.2	7.1
Capacity	Heating		kW	4.0	5.0	6.3	7.0	8.0
Power Input	Cooling / Heating		W	41	56	71	72	103
Power Suppl	у		Ø/V/Hz	1 / 220~240 / 50	1 / 220~240 / 50	1 / 220~240 / 50	1 / 220~240 / 50	1 / 220~240 / 50
A:	Carlina / Harrisa	11 / 84 / 1	m³/min	10.0 / 8.5 / 7.0	12.5 / 10.0 / 8.5	15.0 / 12.5 / 10.0	17.5 / 14.0 / 12.0	20.0 / 16.0 / 12.0
Airtiow Rate	Cooling / Heating H / M / L	L/s	167 / 142 / 117	208 / 167 / 142	250 / 208 / 167	292 / 233 / 200	333 / 267 / 200	
External Sta	tic Pressure	Min ~ Max	mmAq(Pa)	0(0) ~ 5(49)	0(0) ~ 5(49)	0(0) ~ 5(49)	0(0) ~ 5(49)	0(0) ~ 5(49)
Sound Press	ure	H/M/L	dBA	30 / 27 / 25	33 / 30 / 28	35 / 32 / 29	35 / 29 / 28	36 / 33 / 28
Sound Powe	r	H/M/L	dBA	50 / 47 / 46	54 / 51 / 47	56 / 54 / 51	59 / 55 / 54	63 / 59 / 55
Dimensions	Body	WxHxD	mm	900 x 190 x 700	900 x 190 x 700	900 x 190 x 700	1,100 × 190 × 700	1,100 × 190 × 700
Net Weight			kg	23.0	23.0	23.0	27.0	27.0
	Liquid		mm	6.35	6.35	6.35	9.52	9.52
Piping Connection	Gas		mm	12.7	12.7	12.7	15.88	15.88
COMMICCUOM	Drain	I.D	mm	25.4	25.4	25.4	25.4	25.4
Drain Pump				In-built	In-built	In-built	In-built	In-built

- \* This product contains Fluorinated Greenhouse Gases. (R410A)
- 1) Nom. : Performance tested under AS/NZS 3823.1.4
- 2) Rated : Power input
- - $Cooling: Indoor temp.\ 27^{\circ}C\ (80.6^{\circ}F)\ DB\ /\ 19^{\circ}C\ (66.2^{\circ}F)\ WB,\ Outdoor\ temp.\ 35^{\circ}C\ (95^{\circ}F)\ DB\ /\ 24^{\circ}C\ (75.2^{\circ}F)\ WB,\ Interconnecting\ piping\ length\ 7.5m,\ Level\ difference\ of\ zero\ decrees the connection of\ the\ connection$
  - Heating : Indoor temp. 20°C (68°F) DB / 15°C (59°F) WB, Outdoor temp. 7°C (44.6°F) DB / 6°C (42.8°F) WB, Interconnecting piping length 7.5m, Level difference of zero
  - 2. Due to our policy of innovation some specifications may be changed without notification
  - 3. I.D : 'Internal Diameter'
  - 4. The Sound Pressure test condition is based on 50 Pa for middle static duct.

# Accessories

Model		ARNU12GL2G4	ARNU15GL2G4	ARNU18GL2G4	ARNU21GL3G4	ARNU24GL3G4
	Simple (1 Contact Point with Case)			PDRYCB000		
Dry	2 Contact Point			PDRYCB400		
Contact	For Thermostat (On-Off / Mode / Fan Speed)			PDRYCB300		
	Modbus Communication			PDRYCB500		
EEV Kit fo	or MULTI V Indoor		PRGK024A0			-
IR Receive	er			PWLRVN000		

	,	Wired Remote Controller			Wireless Remote Controller
Premium	Standard III	Standard II	Simple	Simple for Hotel	wireless Remote Controller
2517 000 00	0 000	374		8.4	1 TO
PREMTA000	PREMTB100 (White)	PREMTB001 (White)	PQRCVCL0QW (White)	PQRCHCA0QW (White)	PWLSSB21H



Model	Independent Uni	it		ARNU05GL4G4	ARNU07GL4G4	ARNU09GL4G4	ARNU12GL5G4	ARNU15GL5G4	ARNU018GL5G4	ARNU024GL5G4
Canadia	Cooling		kW	1.8	2.2	2.8	3.6	4.5	5.6	7.1
Capacity	Heating		kW	2.2	2.5	3.2	4.0	5.0	6.3	8.0
Power Input	Cooling / Heating		W	40	40	40	85	85	85	115
Power Supply	/		Ø/V/Hz	1 / 220 ~ 240 / 50	1 / 220 ~ 240 / 50	1 / 220 ~ 240 / 50	1 / 220 ~ 240 / 50	1 / 220 ~ 240 / 50	1 / 220 ~ 240 / 50	1 / 220 ~ 240 / 50
A: () . D	Carlina (III.aria	11/84/1	m³/min	7.0 / 6.5 / 5.5	7.5 / 6.5 / 5.5	9.0 / 7.0 / 5.5	10.0 / 8.5 / 7.0	12.5 / 10.0 / 8.5	15.0 / 12.5 / 10.0	20.0 / 16.0 / 12.0
Airtiow Rate	Cooling / Heating	H/M/L	L/s	116 / 108 / 91	125 / 108 / 92	150 / 117 / 92	167 /142 / 117	208 /167 / 142	250 / 208 / 167	333 / 267 / 200
External Static Pressure Min ~ Max		Pa	0 - 50	0 - 50	0 - 50	0 - 50	0 - 50	0 - 50	0 - 50	
Sound Pressu	ıre	H/M/L	dBA	26 / 25 / 22	27 / 26 / 23	30 / 26 / 23	31 / 29 / 26	34 / 31 / 29	36 / 34 / 31	39 / 35 / 32
Sound Power	-	H/M/L	dBA	-	-	-	-	-	-	-
Dimensions	Body	WxHxD	mm	700 x 190 x 460	700 x 190 x 460	700 x 190 x 460	900 x 190 x 460	900 x 190 x 460	900 x 190 x 460	1,100 x 190 x 460
Net Weight			kg	14.6	14.6	14.6	20.0	20.0	20.0	22.2
	Liquid		mm	6.35	6.35	6.35	6.35	6.35	6.35	9.52
Piping Gas			mm	12.7	12.7	12.7	12.7	12.7	12.7	15.88
Connection	Drain	I.D	mm	25.0	25.0	25.0	25.0	25.0	25.0	25.0
Drain Pump				In-built						

- \* This product contains Fluorinated Greenhouse Gases. (R410A)
- 1) Nom. : Performance tested under AS/NZS 3823.1.4
- 2) Rated: Power input
- Note: 1. Capacities are based on the following conditions
   Cooling: Indoor temp. 27°C (80.6°F) DB / 19°C (66.2°F) WB, Outdoor temp. 35°C (95°F) DB / 24°C (75.2°F) WB, Interconnecting piping length 7.5m, Level difference of zero - Heating: Indoor temp. 20°C (68°F) DB / 15°C (59°F) WB, Outdoor temp. 7°C (44.6°F) DB / 6°C (42.8°F) WB, Interconnecting piping length 7.5m, Level difference of zero
  - 2. Due to our policy of innovation some specifications may be changed without notification

  - 4. The Sound Pressure test condition is based on 50 Pa for middle static duct.

Model		ARNU05GL4G4 ARNU07GL4G4 ARNU09GL4G4 ARNU12GL5G4 ARNU15GL5G4 ARNU018GL5G4ARNU024GL5G4				
	Simple (1 Contact Point with Case)	PDRYCB000				
Dry	2 Contact Point	PDRYCB400				
Contact	For Thermostat (On-Off / Mode / Fan Speed)	PDRYCB300				
	Modbus Communication	PDRYCB500				
EEV Kit f	For MULTI V Indoor	PRGK024A0				
IR Receiv	ver	PWLRVN000				

		Wired Remote Controller			Wireless Remote Controller
Premium	Standard III	Standard II	Simple	Simple for Hotel	vvireless Remote Controller
2511 mm 64	0	- 37A			
PREMTA000	PREMTB100	PREMTB001	PQRCVCL0QW	PQRCHCA0QW	PWLSSB21H
	(White)	(White)	(White)	(White)	

# FRESH AIR INTAKE UNIT

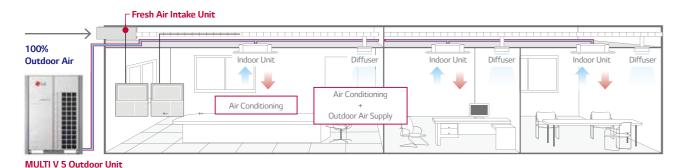
#### INDOOR UNIT KEY SPECIFICATION

# FRESH AIR INTAKE UNIT

ARNU76GB8Z4 / ARNU96GB8Z4

# Fresh Outdoor Air Supply

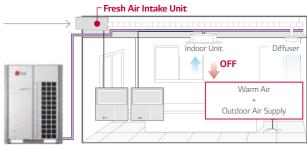
The LG Fresh Air Intake Unit (FAU) is the alternative solution for ventilation. It supplies fresh outdoor air indoors as well as being able to cool and heat air inside simultaneously. It means the indoor space can have positive air pressure consistently, which can block cold, hot or contaminated air from the outside.



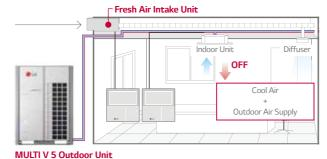
# **Economic Operation**

Blowing the natural outdoor air inside when the seasons change can reduce operating costs.

#### **Spring Season**



# Autumn Season



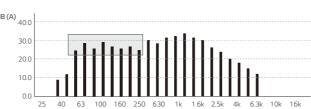
MULTI V 5 Outdoor Unit

# **BLDC Fan Motor**

Can reduce noise at low frequencies.

# 

#### **BLDC Motor**





Model	Independent Unit	t		ARNU76GB8Z4	ARNU96GB8Z4	
	Cooling		kW	22.4	28.0	
Capacity	Heating		kW	21.4	26.7	
Power Input	Cooling / Heating		W	253	360	
Power Supply			Ø/V/Hz	1 / 220~240 / 50	1 / 220~240 / 50	
At-Co. Date	0 5 41 41		m³/min	23.7 / 13.2 / 13.2	35.7 / 23.7 / 23.7	
Airflow Rate	Cooling / Heating	v Rate Cooling / Heating	H/M/L	L/s	395 / 220 / 220	595 / 395 / 395
Sound Pressure		H/M/L	dBA	45 / 43 / 43	47 / 45 / 45	
Sound Power		H/M/L	dBA	70 / 67 / 67	72 / 68 / 68	
Dimensions	Body	WxHxD	mm	1,562 x 460 x 688	1,562 x 460 x 688	
Net Weight			kg	73.0	73.0	
Liquid		mm	9.52	9.52		
Piping Connection	Gas		mm	19.05	22.2	
	Drain		mm	25.0	25.0	

- \* This product contains Fluorinated Greenhouse Gases. (R410A)
- 1) Nom. : Performance tested under AS/NZS 3823.1.4
- 2) Rated: Power input
- Note: 1. Capacities are based on the following conditions
  - Cooling: Outdoor temp. 35°C (95°F) DB / 24°C (75.2°F) WB, Interconnecting piping length 7.5m, Level difference of zero Heating: Outdoor temp. 7°C (44.6°F) DB / 6°C (42.8°F) WB, Interconnecting piping length 7.5m, Level difference of zero
  - Capacities are net capacities
  - 3. Noise Level is under standard mode [For actual High Mode (Factory set) condition,
  - Noise Level may exceed the standard level by 1.5db (A)]

    4. Due to our policy of innovation some specifications may be changed without prior notifications.
  - 5. I.D : 'Internal Diameter



<b>L</b> CA	AUTION				
. Oper	ration range (Cooling : $5^{\circ}$ C ~ $43^{\circ}$ C, Heating : $-5^{\circ}$ C ~ $43^{\circ}$ C)	2. Installation of exhaust fan is recommended for a sealed room. 3. Indoor Unit Connection			
No	Connection Condition	Combination			
1	Fresh air intake units only are connected with outdoor units	<ol> <li>The total capcity of fresh air intak unit should be 50 ~ 100% of outdoor unit.</li> <li>The max quantity of fresh air intake is 4 units.</li> </ol>			
2	Mixture connection with general indoor unit and fresh intake units	1) The total capacity of indoor units (Standard Indoor Unit + Fresh Air Intake Unit) should be 50 - 100% of outdoor unit. 2) The total capacity of fresh air intake unit should be less than 30% of the total capacity of indoor units.			

Model		ARNU48GBRZ4	ARNU76GB8Z4	ARNU96GB8Z4
	Simple (1 Contact Point with Case)		PDRYCB000	
Dry	2 Contact Point		PDRYCB400	
Contact	For Thermostat (On-Off / Mode / Fan Speed)		PDRYCB300	
	Modbus Communication		PDRYCB500	
IR Receiver			PWLRVN000	

	Wireless Remote Controller				
Premium	Standard III	Standard II	Simple	Simple for Hotel	Wireless Remote Controller
2511 000	0.00	- STA		[2] M	
PREMTA000	PREMTB100 (White)	PREMTB001 (White)	PQRCVCL0QW (White)	PQRCHCA0QW (White)	PWLSSB21H

# **CEILING SUSPENDED UNIT**

# **Differentiated Design**

With its stunning V-shaped design and black vane, LG's new ceiling-suspended air conditioner exudes modern elegance appropriate for any space.



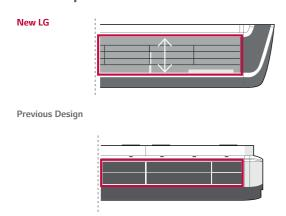
# **Powerful Cooling & Heating**

The new LG Ceiling Suspended Unit is effective for large areas due to its powerful air speed in cooling and heating operation. The powerful air speed and volume means the air flow can reach up to 15m away from the grill.



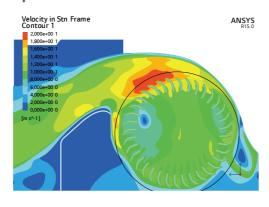
The enlarged outlet space, optimises the Air flow Path and improves Heat Exchanger performance.

#### **Outlet Space**



115% ENLARGED

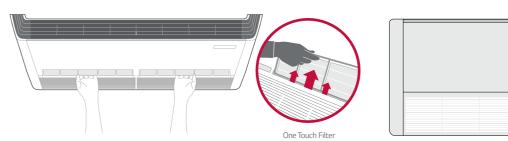
#### Optimised the Air flow Path



105% IMPROVED


#### One Touch & 2 Piece Filter

Easy in / out filter structure as well as a simplified two-piece filter, slides out for easy cleaning and maintenance.



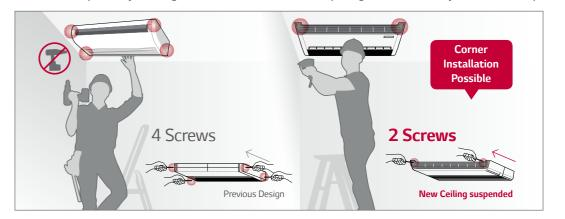
# **Two Thermistors Control**

Users can purchase an optional control panel that includes a second thermistor, allowing for temperature checks from multiple locations.



# **Easy installation**

Installation speed and ease is improved by reducing the total number of screws and placing them on the easily accessible front panel.



# **CEILING SUSPENDED UNIT**

# INDOOR UNIT

# **COMPATIBILITY**

ARNU18GV1A4 / ARNU24GV1A4 ARNU36GV2A4 / ARNU48GV2A4





Model Independent Unit			ARNU18GV1A4	ARNU24GV1A4	ARNU36GV2A4	ARNU48GV2A4	
C	Cooling	oling		5.6	7.1	10.6	14.1
Capacity	Heating		kW	6.3	8.0	11.9	15.9
Power Input	Cooling / Heating		W	23	25	84	91
Power Supply			Ø/V/Hz	1 / 220~240 / 50	1 / 220~240 / 50	1 / 220~240 / 50	1 / 220~240 / 50
	Cooling / Heating	11 / 8 8 / 1	m³/min	13.5 / 12.5 / 12	14 / 13 / 12	27 / 24 / 20	29 / 24 / 20
Airflow Rate		ate Cooling / Heating	H/M/L	L/s	225 / 208 / 200	233 / 217 / 200	450 / 400 / 333
Sound Pressur	e	H/M/L	dBA	36 / 34 / 33	37 / 35 / 33	48 / 46 / 44	49 / 47 / 44
Sound Power		H/M/L	dBA	61 / 59 / 56	62 / 59 / 56	68 / 66 / 64	68 / 67 / 66
Dimensions	Body	WxHxD	mm	1200 x 690 x 235	1200 x 690 x 235	1,600 x 690 x 235	1,600 x 690 x 235
Net Weight			kg	29.0	29.0	37.0	37.0
	- 1		mm	6.35	9.52	9.52	9.52
Piping Connection			mm	12.7	15.88	15.88	15.88
Connection	Drain	I.D	mm	16.0	16.0	16.0	16.0

<sup>\*</sup> This product contains Fluorinated Greenhouse Gases. (R410A)

- Cooling: Indoor temp. 27°C (80.6°F) DB / 19°C (66.2°F) WB, Outdoor temp. 35°C (95°F) DB / 24°C (75.2°F) WB, Interconnecting piping length 7.5m, Level difference of zero
- Heating: Indoor temp. 20°C (68°F) DB / 15°C (59°F) WB, Outdoor temp. 7°C (44.6°F) DB / 6°C (42.8°F) WB, Interconnecting piping length 7.5m, Level difference of zero
- $2. \ \mathsf{Due} \ \mathsf{to} \ \mathsf{our} \ \mathsf{policy} \ \mathsf{of} \ \mathsf{innovation} \ \mathsf{some} \ \mathsf{specifications} \ \mathsf{may} \ \mathsf{be} \ \mathsf{changed} \ \mathsf{without} \ \mathsf{notification}$
- 3. I.D : 'Internal Diameter

#### **Accessories**

Model		ARNU18GV1A4	ARNU24GV1A4	ARNU36GV2A4	ARNU48GV2A4		
Simple (1 Contact Point with Case)			PDRYC	3000			
Dry	2 Contact Point	PDRYCB400					
Contact	For Thermostat (On-Off / Mode / Fan Speed)		PDRYC	3300			
	Modbus Communication		PDRYC	3500			

	Wired Remote Controller								
Premium	Standard III	Standard II	Simple	Simple for Hotel	Wireless Remote Controller				
2517 000 0 m	0000	. ST.			E TO				
PREMTA000	PREMTB100 (White)	PREMTB001 (White)	PQRCVCL0QW (White)	PQRCHCA0QW (White)	PWLSSB21H				

Required Controller Function Name **Function Description** Wired Centralized (4th generation Remote indoor) Controller \* Neccesary to install the PDI (Power Distribution Indicator) and central controller by Wired Remote Controller \* Combined with Multi V Water S outdoor unit, this function is not available. Energy Monitoring Energy Check) Monitoring accumulated power consumption by Central Control Device \* Neccesary to install the PDI (Power Distribution Indicator) \* To make a report, central controller must be installed 1) 2 set point control by Indoor and Central controller \* Wired remote controller and central controller must be installed 2 2 Set Point (Synchronisation Setting and Monitoring) \* Centralised control is able to when you combine only 4th generation indoor 1) Synchronisation according to occupied/unoccupied units (Use together with 2nd generation and 4th generatio by Indoor and Central control only wired remote controller is able to set this function as existing way) o or \* Wired remote controller or central controller must be installed (Sub Func. Enable) 2) Synchronisation icon with remote controller (Synchronisation Monitoring) (Function can be activated using just one control device.) \* Combined with Multi V Water S outdoor unit, this function is not available. \* Check more details in PDB (Product Data Book) 4 Group Control Group Control can use Additional function (Additional functions added using together same type of indoor units) Test run mode can be operated in cooling mode and 5 Test Run (Heating) heating mode for easy service Model Information Product Type / Indoor Type / Indoor capacity Monitoring information can be monitored by remote controller 7 Indoor unit address checking Wired remote controller can check indoor unit address information \* Central controller has been installed, CH230 error code can be recognized (Old/New Same) Refrigerant Leakage \* Without Central Controller, it is able to recognise with wired remote controller (CH230) 
\* Combined with Multi V Water S outdoor unit, this function is not available. Function error sign display when refrigerant leakage occurred \* Accessory PRLDNVS0 must be separately ordered Thermo On / Off range User can set cooling thermo on/off range with wired remote controller \* Thermo On / Off temperature setting (3 step) Setting (Cooling) for prevention overcooling User can set heating thermo on/off range with wired remote controller \* Thermo On / Off temperature setting (4 step) Setting (Heating) for prevention overheating. (4 Steps) Depends on the installation environment, 4th generation Ceiling 11 Step Control (Only for Ceiling Concealed Duct can control the static pressure by 11 steps for providing \* Only applied in Ceiling Concealed Duct comfortable environment Concealed Duct Type) \* Simple On/Off control by Dry Contact at Indoor [Example of Contact port by product type] 1 point External Input Indoor unit can control external devices without purchasing \* 2 Way Cassette : CN-CC Port 12 (On / Off control) Dry contact as an accessory (All 4th generation indoors) \* 1 Way / 4 Way Cassette / Ceiling Concealed Duct / Wall Mounted Unit Console / FAU / Floor Standing (with case / without case) : CN-EXT Port The alarm activates when the filter needs to be cleaned, Filter Sign 13 (Remaining Time) and the time remaining for cleaning is displayed on the screen. After the power failure compensation, stand by at OFF mode Disable / Fnable Restore the operation for the status before the power off Monitoring indoor humidity Wired Remote Controller \* Available only with Multi V 5 15 Indoor Humidity display 16 Comfort Cooling setting set the outdoor unit Comfort cooling operation value \* Available only with Multi V 5 17 Smart Load Control setting Change the outdoor unit's Smart Load Control stage value. \* Available only with Multi V 5 18 ODU Refrigerant Noise set the outdoor unit's refrigerant noise reduction function \* Available only with Multi V 5 19 Low noise mode time setting set the start and end time of the outdoor unit's low noise mode operation \* Available only with Multi V 5

Note: 1) No.1, 2, 3, 8: Functions are available to use together with 4<sup>th</sup> generation Indoor units only. If used together 2<sup>nd</sup> generation indoor unit and 4<sup>th</sup> generation indoor unit functions will not be activate. Combined with MULTI V Water S outdoor unit this function is not available

Nom. : Performance tested under AS/NZS 3823.1.4

<sup>2)</sup> Rated : Power input

Note: 1. Capacities are based on the following conditions

<sup>2)</sup> No. 4, 5, 6, 7, 9, 10, 11, 12, 13, 14: If used together 2<sup>nd</sup> generation indoor unit and 4<sup>th</sup> generation indoor unit these functions will be activate only in 4<sup>th</sup> generation indoor

<sup>3) 2&</sup>lt;sup>nd</sup> generation indoor unit: Ceiling & Floor Convertible Unit, Ceiling Suspended Unit, HYDRO KIT (Low Temp. / High Temp.), ERV DX (with Humidifier, without Humidifier), AHU Communication Kit

# **COMPATIBILITY**

		Wired Remote Controlle	r						
Simple									
Premium (PREMTA000)	Standard III (PREMTB100)	Standard II (PREMTB001)	Simple for Hotel (PQRCHCA0Q / QW)	Simple (PQRCVCLOQ / QW)	AC EZ Touch (PACEZA000)	AC Smart 5 (PACS5B000)	AC Manager 5 (PACM5B000)		
•	•	•	Х	Х	•	•	•		
					•	٠	•		
•	•	Х	х	Х	•	•	•		
٠	٠	х	х	х	٠	•	٠		
•	•	•	Х	Х					
•	•	•	х	х					
•	•	•	х	Х					
•	•	•	Х	Х					
•	•	•	х	х					
•	•	•	Х	Х					
• (4 step)	• (4 step)	• (3 step)	• (3 step)	• (3 step)					
•	•	•	•	•					
х	•	•	Х	Х					
•	•	•	х	Х					
•	•	•	х	Х					
Χ	•	Х	х	Х					
Х	•	Х	Х	Х					
Х	•	Х	Х	Х					
Х	•	Х	Х	Х					
Х	•	х	х	X					

X: Not included this function in the Controller

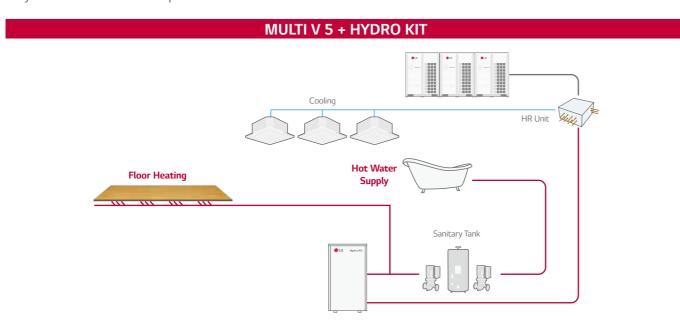


#### HOT WATER SOLUTION KEY FEATURES

# **HYDRO KIT**

# **Easy Installation**

Easy to install as it uses a compact and modular structure.

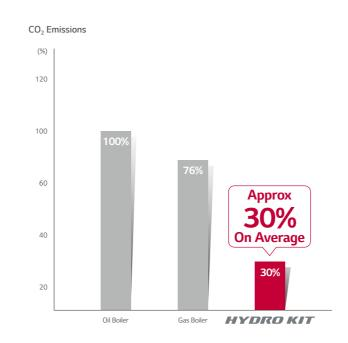


# **Less Environmental Impact Solution**

Higher efficency and reduction of CO<sub>2</sub> emmisions as compared to oil or gas boilers..







# Saving Cost through High Efficiency

Possible to install with equivalent levels of capital cost as a boiler system and minimise energy bills thanks to lower operation costs.

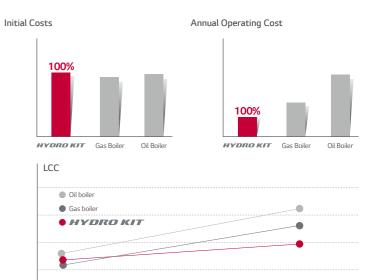
#### 1st Proposal MULTI V 5 HYDRO KIT (Air Conditioning + Hot Water Supply + Floor Heating)

2nd Proposal MULTI V 5 Air-Conditioning + Gas Boiler (Hot Water Supply + Floor Heating)

3rd Proposal MULTI V 5 Air-Conditioning + Oil Boiler (Hot Water Supply + Floor Heating)

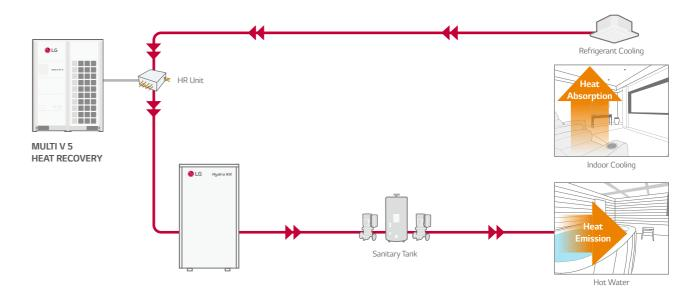
#### **Analysis Conditions**

- Building Type : Dormitory, Flats
- Cooling / Floor Heating / Sanitary Hot Water for 10 years
- Cooling: MULTI V IV Indoor Unit
- Floor Heating : Medium Temp. HYDRO KIT (1ea)
- Sanitary Hot Water : High Temp. HYDRO KIT (2ea), Sanitary Hot Water Tanks
- Electricity Cost : Average Cost in EU
- Gas Cost : Average Cost in EU
- Oil Cost : Average Cost in EU



# **Energy Saving through MULTI V 5 Heat Recovery**

Energy costs can be minimized by reusing the wasted heat from indoor units.



#### HOT WATER SOLUTION KEY FEATURES

# **HYDRO KIT**

# **High Temperature Concept of HYDRO KIT**

Provides high temperature up to 80°C with dual inverter cascade cycle, applicable for buildings that require large amount of hot water supply.

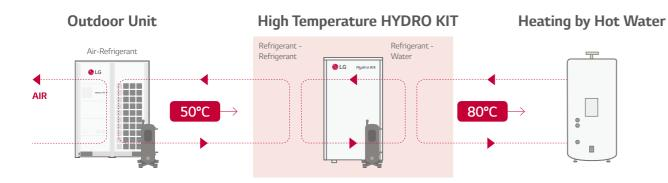
#### **Dual Inverter Cascade Cycle Technology**

- Max 55% improved capacity compared to mid-temp. of HYDRO KIT
- Max 20% reduced heating operating cost compared to mid-temp. of HYDRO KIT
- Cascade R410A to R134A BLDC compressor technology

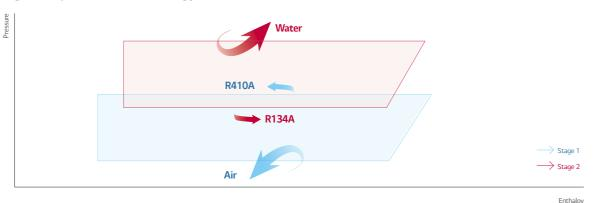
#### **High Volume of Hot Water**

· Compared to lower temperature, storing high temperature water in a sanitary tank increases the quantity of mixed water available for the user.

# High Temperature of HYDRO KIT Cycle Diagram



#### **High Temperature Technology**



# **Various Applications**

Applicable to a variety of facilities including hospitals, residences and resorts that need floor heating and domestic hot water

#### Office







**Hospital / Clinic** 

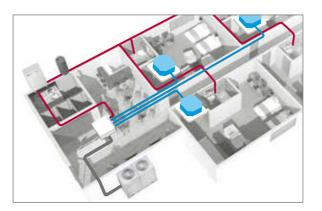


**Factory Facilities** 



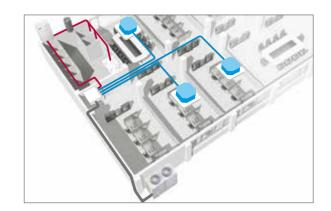
# **Hotel Application**

It is possible to operate cooling and heating constantly at the same time during the summer, to provide hot water for bathrooms by using waste heat energy of indoor cooling from an indoor unit.



# **Office Application**

Hot water can be supplied at all times in the office by cooling the HR unit to warm up the sanitary tank, using waste energy.



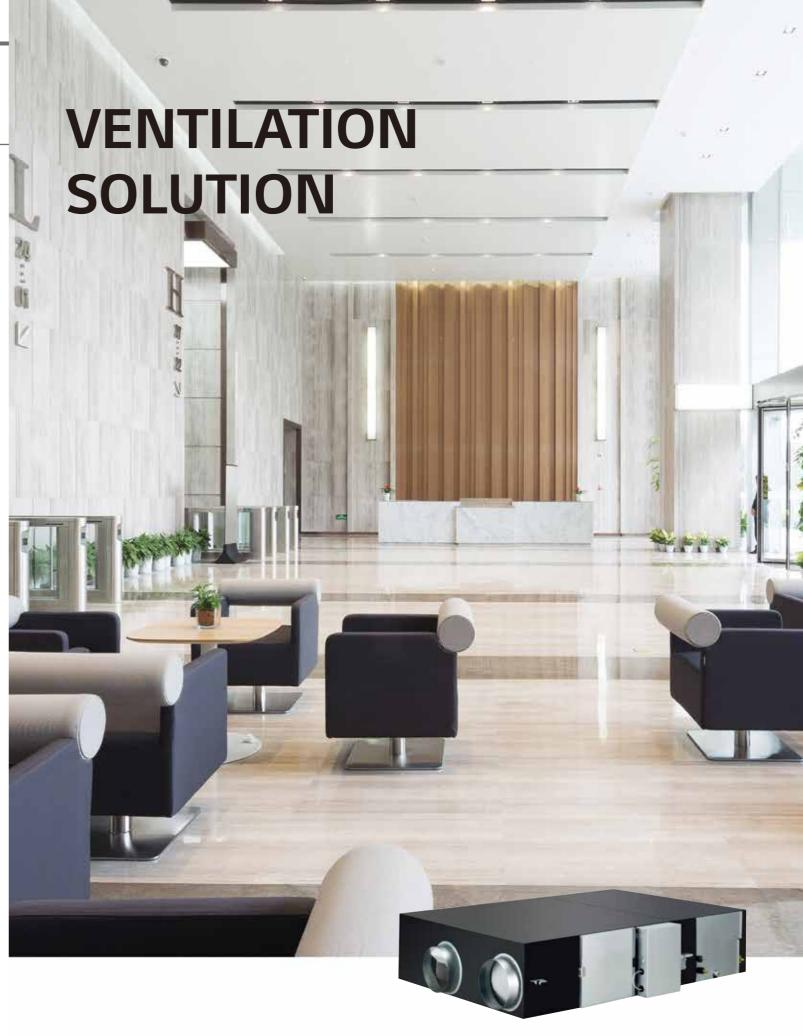
#### HOT WATER SOLUTION KEY FEATURES

# **HYDRO KIT**



#### ARNH04GK3A4/ ARNH08GK3A4

Туре				High Temp.	High Temp.
Model				ARNH04GK3A4	ARNH08GK3A4
Power Supply			Ø / V / Hz	1 / 220~240 / 50 1 / 220 / 60	1 / 220~240 / 50 1 / 220 / 60
Cit (D-t1)	Cooling		kW	-	-
Capacity (Rated)	Heating		kW	13.8	25.2
Davis land	Cooling	Nomal	kW	-	-
Power Input	Heating	Nomal	kW	2.3	5.0
Water Outlet	Cooling	Min	°C	-	-
Temperature	Heating	Max	°C	80°C	80°C
Casing				Painted Steel Plate	Painted Steel Plate
Dimensions	Dado	W×H×D	mm	520 × 1,080 × 330	520 × 1,080 × 330
Dimensions	Body	VVXHXD	inch	20-15 / 32 x 42-17 / 32 x13	20-15 / 32 x 42-17 / 32 x13
Net Weight			kg (lbs)	88.0 (194.0)	94.0 (207.2)
Hast Frishesses		Туре		Brazed Plate HEX	Brazed Plate HEX
	Refrigerant to Water	Rated Water Flow	L/min	19.8	36.0
Heat Exchanger		Head Loss	kPa	5.0	20.0
	Refrigerant to Refrigerant	rant to Refrigerant Type		Brazed Plate HEX	Brazed Plate HEX
Compressor		Туре		Twin Rotary Inverter	Twin Rotary Inverter
	Water Side	Inlet	inch	Male PT 1	Male PT 1
Dining Consortions	vvater Side	Outlet	inch	Male PT 1	Male PT 1
Piping Connections	Refrigerant Side	Liquid Side	mm (inch)	9.52 (3/8)	9.52 (3/8)
	Reingerant Side	Gas Side	mm (inch)	15.88 (5/8)	19.05 (3/4)
Drain Piping Connection			mm (inch)	Male PT 1	Male PT 1
Sound Pressure Level	Cooling		dB (A)	-	-
Sound Pressure Level	Heating		dB (A)	43	43
	Defricement to Defricement	Refrigerant Type		R410A	R410A
	Refrigerant to Refrigerant	Control		EEV	EEV
Refrigerant		Refrigerant Type		R134A	R134A
	Refrigerant to Water	Precharged Amount	kg (lbs)	2.3(5.1)	3.0(6.6)
		Control		EEV	EEV
	Conntected to Heat Pump	Cooling	°C (DB)	-	-
Operation Pance	Connected to neat rump	Heating	°C (DB)	-20°C ~ 35°C	-20°C ~ 35°C
Operation Range	Constacted to Heat Personal	Cooling	°C (DB)	-	-
	Conntected to Heat Recovery	Heating	°C (DB)	-20°C ~ 43°C	-20°C ~ 43°C
Combination Ratio	Only Hydrokit	Min ~ Max	%	50 ~ 100	50 ~ 100
COMBINATION RATIO	Hydrokit + Standard IDUs	Min ~ Max	%	50 ~ 130	50 ~ 130



**ERV** 

<sup>\*</sup> This product contains Fluorinated Greenhouse Gases. (R410A, R134A)

Note: 1. Capacities are based on the following conditions

<sup>-</sup> Heating : Indoor 20°C (68°F) DB / 15°C (59°F) WB, Outdoor 7°C (44.6°F) DB / 6°C (42.8°F) WB, Water Inlet 55°C (131°F) / Outlet 65°C (149°F)

Piping Length: Interconnected Pipe Length = 7.5m
 Difference Limit of Elevation (Outdoor - Indoor Unit) is Zero.

<sup>4.</sup> MULTI V S 4HP (ARUNO40GSSO, ARUNO40LSSO) cannot be connected to Hydro Kit.

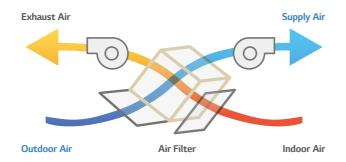
<sup>5.</sup> MULTI V Water S cannot be connected to Hydro Kit.

#### **VENTILATION SOLUTION KEY FEATURES**

# **ERV**

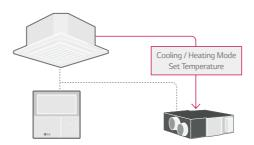
# **High Efficiency Heat Exchanger**

Efficiency and comfort is ensured through the high-efficiency energy recovery central core which recovers energy from the indoor air and transfers it to the fresh incoming air without mixing airstream.



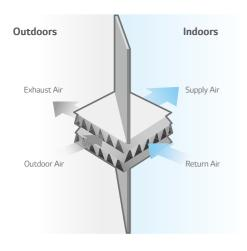
# **Interlocking with Air Conditioning System**

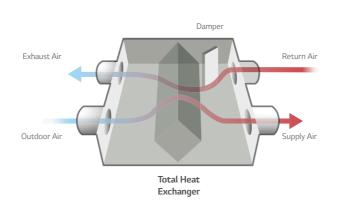
- LG ERV can be interlocked with air conditioners and controlled individually.
- This function can be operated when the system is connected with a remote control.



# **Compulsory Exhausting System**

The exhausting system using high static and sirocco fan removes dust from the indoor air. Supply and exhaust air flows are completely separated in the total heat exchanger, LG ERV filters the outdoor air to supply indoor fresh air.

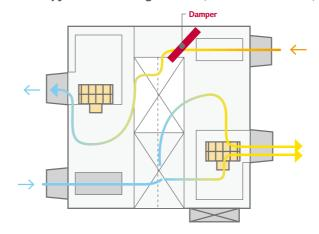




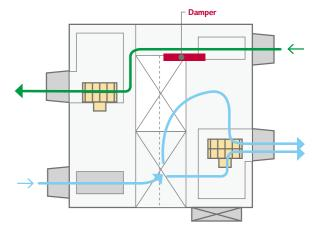
# **Bypass Ventilation**

LG ERV automatically switches the ventilation mode (Enthalpy Heat Exchange Mode / Bypass Mode) according to the indoor / outdoor temperature.

#### Enthalpy Heat Exchange Mode (Summer / Winter)



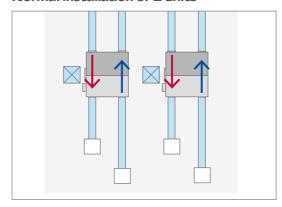
#### Bypass Mode (Seasonal Change)



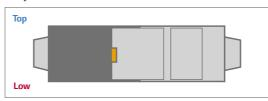
# Flexibility of Installation

It's possible to install upside down when you need only one inspection hole.

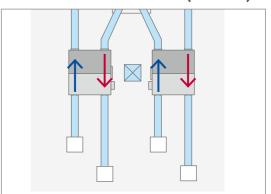
#### Normal installation of 2 units




#### Inspection chamber



#### Reverse installation of 1 unit (Left unit)



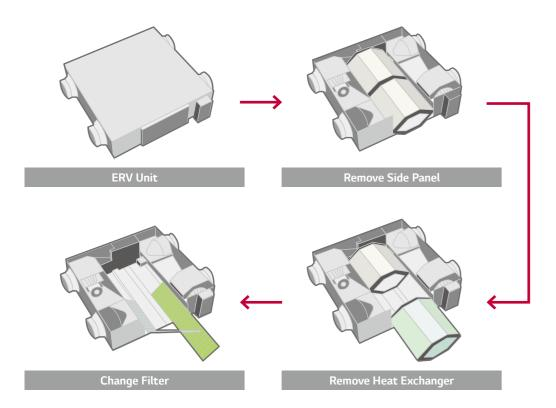


#### **VENTILATION SOLUTION KEY FEATURES**

# **ERV**

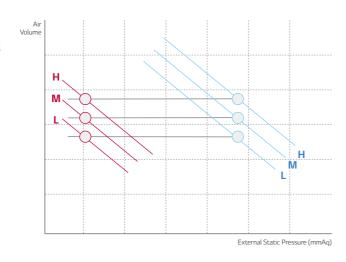
# **Easy Cleaning and Filter Change**

It is easy and convenient to change and clean the filter.



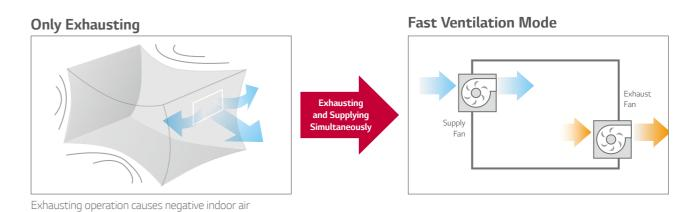
# **External Static Pressure Control**

The high static pressure fan can control the air volume depending on the length of the duct. It is also easy to control the pressure level by using the remote controller for a more flexible duct installation and easier testing.



#### **Fast Ventilation Mode**

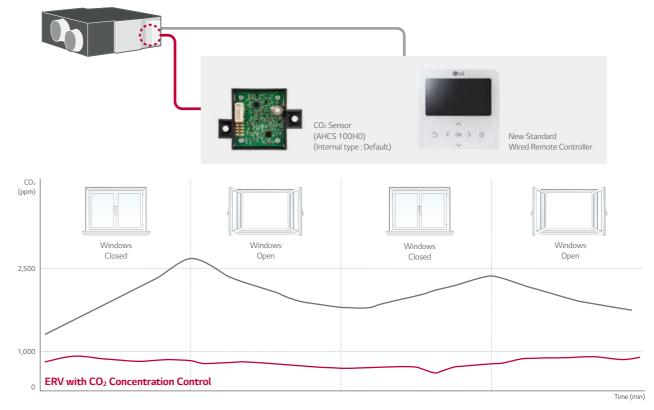
Fast ventilation mode reduces the spread of dust under negative indoor pressure.



# **CO<sub>2</sub> Concentration Control\***

pressure, and cannot fully ventilate.

Using CO<sub>2</sub> sensor, LG ERV controls exhaust air flow automatically to keep indoor air fresh under settled CO<sub>2</sub> concentration.



\*Optional accessory.

#### **VENTILATION SOLUTION KEY FEATURES**

# **ERV**

# **New Easy Controller**

New wired remote controller is easy for usage.



#### Easy!

- Navigation buttons, easy to use.
- Easy installation setting



#### Convenient!

- Flexible display
- Dual display with air conditioner.
- Zoom selected directory to increase legibility.



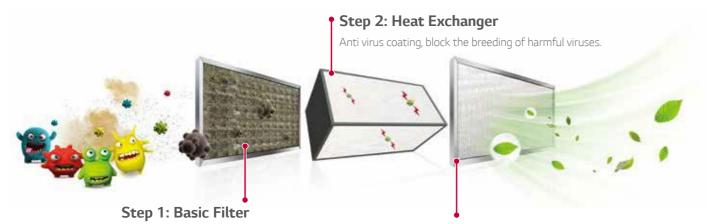


#### Visible!

- Indoor CO<sub>2</sub> level
- Alarm for filter change / Remained time to change filters

# Air Purifying System (3 Steps)\*

LG ERV can help effectively remove the various harmful substances, such as micro dust and viruses. Possible selection of the high efficiency filter(F7) for micro dust removed.



Installed front and behind of heat exchanger

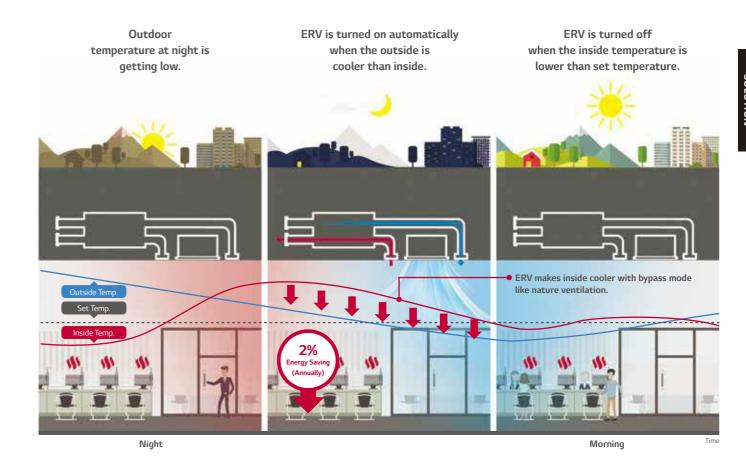
Step 3: High Efficiency Filter (F7)

F7 filter blocks  $80 \sim 90\%$  of dust sized  $0.4\mu m$ . (EN 779 : 2012) Installed in front of heat exchanger. (option)

\*Optional accessory

# **Night Time Cooling**

Discharge the indoor heat in the summer night and supply cool outdoor air to indoors. so it can save energy.



- \* This function is operated with 'Night Time Free Cooling' on remote controller. (with MULTI V only)
- \*\* Energy saving ratio Can vary with condition.
- \*\*\* Available only with Standard III
- Test Condition
- Office (49,000 ft  $^{2)}$  / Occupancy : 30 / Area : London, UK  $\,$
- ERV (1 000 CMH) + MULTI V 4 (33.6kW) Unit Combination
- Other conditions are subject to BREEAM.
- (Building Research Establishment's Environmental Assessment Method)

#### **VENTILATION SOLUTION SPECIFICATION**

# **ERV**

#### LZ-H050GBA4 / LZ-H100GBA4 / LZ-H150GBA4 / LZ-H200GBA4



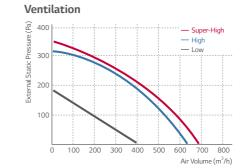
Model				LZ-H050GBA4	LZ-H100GBA4	LZ-H150GBA4	LZ-H200GBA4	
Nominal Capac	ity		CMH (CFM)	500 (294)				
Power Supply			Ø, V, Hz	-1 1, 220 - 240, 50 - 60				
	Step		-	SUPER-HIGH / HIGH / LOW				
	Current	SH/H/L	Amps	1.65 / 1.56 / 0.80	2.92 / 2.38 / 1.40	4.26 / 3.50 / 2.00	5.92 / 4.76 / 2.80	
	Power Input	SH/H/L	W	247 / 230 / 95	463 / 370 / 208	660 / 530 / 290	926 / 740 / 420	
	Air Flow	SH/H/L	CMH (CFM)	500 / 500 / 320 (294 / 294 /188)	1,000 / 1,000 / 800 (589 / 589 / 471)	1,500 / 1,500 / 1,200 (883 / 883 / 706)	2,000 / 2,000 / 1,60 (1,177 / 1,177 / 942	
ERV mode	External Static Pressure	SH/H/L	Pa (inWTR)	150 / 100 / 50 (0.60 / 0.40 / 0.20)	160 / 100 / 50 (0.64 / 0.40 / 0.20)	160 / 100 / 50 (0.64 / 0.40 / 0.20)	160 / 100 / 50 (0.64 / 0.40 / 0.20)	
	Temperature Exchange Efficiency	SH/H/L	%	79 / 79 / 82	80 / 80 / 81	82 / 82 / 83	80 / 80 / 81	
	Energy Label	A+ to G Scale		В	A			
	Enthalpy Exchange Efficiency	Heating (SH / H / L)	%	75 / 75 / 78	71 / 71/ 73	73 / 73 / 76	71 / 71/ 73	
	Entrialpy Exchange Efficiency	Cooling (SH / H / L)	%	68 / 68 / 75	64 / 64 / 67	66 / 66 / 70	64 / 64 / 67	
	Noise Level (Sound Level, 1.5m)	SH/H/L	dB(A)	37 / 36 / 28	40 / 37 / 33	43 / 39 / 35	43 / 40 / 36	
	Step		-		SUPER-HIGH / HIGH / LOW			
	Current	SH/H/L	Amps	1.65 / 1.56 / 0.80	2.92 / 2.38 / 1.40	4.26 / 3.50 / 2.00	5.92 / 4.76 / 2.80	
	Power Input	SH/H/L	W	247 / 230 / 95	463 / 370 / 208	660 / 530 / 290	926 / 740 / 420	
Bypass mode	Air Flow	SH/H/L	CMH (CFM)	500 / 500 / 320 (294 / 294 / 124)	1,000 / 1,000 / 800 (589 / 589 / 471)	1,500 / 1,500 / 1,200 (883 / 883 / 706)	2,000 / 2,000 / 1,60 (1,177 / 1,177 / 942	
	External Static Pressure	SH/H/L	Pa (inWTR)	150 / 100 / 50 (0.60 / 0.40 / 0.20)	160 / 100 / 50 (0.64 / 0.40 / 0.20)	160 / 100 / 50 (0.64 / 0.40 / 0.20)	160 / 100 / 50 (0.64 / 0.40 / 0.20)	
	Noise Level (Sound Level, 1.5m)	SH/H/L	dB(A)	37 / 36 / 28	41 / 38 / 34	44 / 40 / 36	44 / 41 / 37	
Heat Exchange	er	Туре	-	Air to Air cross flow heat exchange				
Net Weight			kg	44	70	158		
Dimension		WxHxD	mm	1,014 x 273 x 988	1,101 x 405 x 1,230	1,353 x 8	15 x 1,230	
Duct work*		Qty	EA	4	4	4	+ 2	
Duct Work		Size (Ø)	mm	Ø200	Ø250	Ø250	+ Ø350	
Supply Air Fan		Qty	EA		1		2	
Supply All Lall		Туре	-		Direct-Drive	(Sirocco Fan)		
Exhaust Air Fa		Qty	EA		1 2		2	
EXIIdUSL AII Fd	II	Туре	-		Direct-Drive	(Sirocco Fan)		
		Qty	EA		2		4	
Filters (Default)		Туре	-		Cleanable fil	brous fleeces		
		Size (W x H x D)	mm	855 x 6 x 230	1,148 x 6 x 245	1,148 x 6 x 245		
Model			-	AHFT050H0		AHFT100H1		
Filter (O	-1\	Qty	EA	2			4	
Filters (Optional)		Туре	-	F	7	F	7	
		Size (W x H x D)	mm	425 x 194 x 25	520 x 192 x 25	520 x 192 x 25		
Dry Contact		Simple (1 Contact po	oint with case)	PDRYCB000				

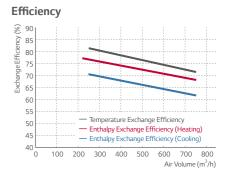
- Note: 1. ERV mode: Total Heat Recovery Ventilation mode
- 2. \* : Refer to dimensional drawings.
- 3. Noise level : The operating conditions are assumed to be standard  $\,$ 
  - Sound measured at 1.5m below the center the body.
  - Sound level will vary depending on a range of factors such as the construction (acoustic absorption coefficient) of particular room in which the equipment is installed.
- The sound level at the air discharge port is about 8 dB(A) higher than the unit's operating sound.
- 4. Temperature and Enthalpy Exchange Efficiency at cooling Indoor Temperature: 26.5°C DB, 64.5% RH, Outdoor Temperature: 34.5°C DB, 75% RH
- 5. Temperature and Enthalpy Exchange Efficiency at heating Indoor Temperature: 20.5°C DB, 59.5% RH, Outdoor Temperature: 5°C DB, 65% RH
- 6. Temperature Exchange efficiency is tested at heating condition. 7. F7 Filter is 2 pieces in 1 filter package

Premium	Standard III	Standard II	CO <sub>2</sub> Sensor
251) 100 4 4	1 12 1 4		
PREMTA000 PREMTA000A PREMTA000B	PREMTB100	PREMTB001	AHCS100H0 (Internal Type : Default)

#### LZ-H050GBA5

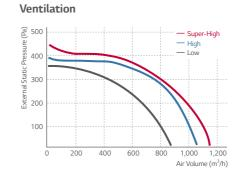


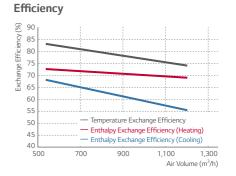




# LZ-H100GBA5

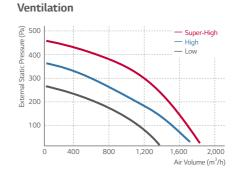


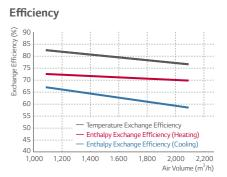




#### LZ-H150GBA5

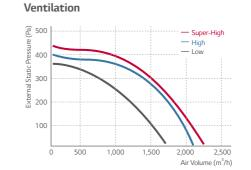


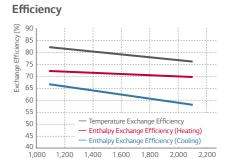




# LZ-H200GBA5







60



Find out more lg.com/au/commercial-air-conditioning