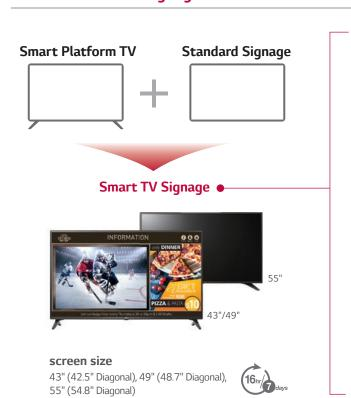
TV Entertainment and Advertisements on One Screen



The LV640S series is a newly launched Smart TV Signage with easier content management possible. The series is especially designed for broadcasting TV programs and delivering advertisements simultaneously via a built-in TV tuner. Furthermore, with its assorted content management solutions including embedded content management and enriched content via preloaded YouTube App and web browser, users can efficiently and timely deliver messages/promotions.

What is Smart TV Signage?



Entertain guests with "Smart TV" Signage



Enriched Smart Content

- Pre-loaded YouTube App
- Web Browser
- Live TV



Smart Connectivity with Built-in WiFi

• ScreenShare

Advertise and Manage with Smart TV "Signage"



Assorted Content Management Solution

- New Embedded Content Manager via remote control, keyboard and Chrome browser
- Compatibility with LG Simple Editor



Easy Management and Control

- WOL (Wake on LAN)
- Crestron Connected® Certification

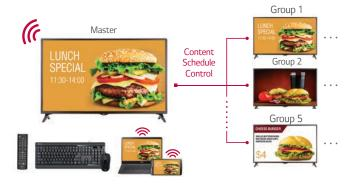


TV Entertainment and Advertisements on One Screen

Assorted Content Management Solution

Embedded Content Managment

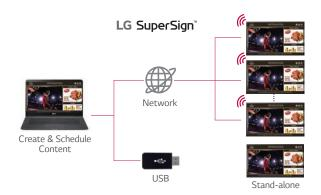
Without extra PC, content can be easily and promptly edited using embedded templates via remote control, keyboard and chrome browser. Also, because a Smart TV Signage itself works as a server, a master TV can distribute content and set data on a selected group within the same network.



SuperSign™ Simple Editor

The LV640S series is compatible with LG Simple Editor, one of LG's editor software, to provide media&playlist editing, and distributing capabilities.

- Creation with embedded templates (143 templates, 100 stickers)
- · Content Scheduling and direct distribution via USB
- Content distribution over the network available



Easy Control and Management

Crestron Connected® Certified Display

LG offers a host of commercial displays that are Creston connected certified for seamless integration and automated control



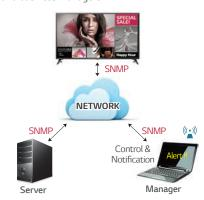
WOL

WOL (Wake on LAN) helps you remotely turn on TVs over the internet. Connect TVs and a PC in the same network, and send Magic Packet program to the MAC addresses of registered TVs. Then, it will wake up the TVs via LAN port.



SNMP

SNMP (Simple Network Management Protocol) ensures convenient network management for SI and business managers.



Smart Connectivity & Experience

Enricher Smart Content

Customers can easily access to various content via pre-loaded YouTube app, web browser as well as live channel.



SmartShare

SmartShare allows users to share content more easily and quickly. It also searches for the content they want in order to share it more easily and accurately, thereby simplifying the process of sharing between various devices.



SoftAP

SoftAP means Software enabled Access Point. This "Virtual" Wi-Fi feature executes by software working on the device to create a wireless hotspot.

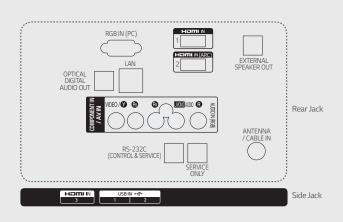
*SoftAP should be set in installation menu after TV is on. *Smart Mirroring may not be operated at the same time.



TV Entertainment and Advertisements on One Screen

Dimensions (With stand - W x H x D / Weight) 200mm 43" 38.3" 2.8" 38.3" x 24.6" x 8.7" / 20.5lb 22.5" 35.4" 43.5" 300mm 2.8" -49" 43.6" x 27.6" x 9.3" / 25.2lb 40.4" 48.9" 300mm 55" 48.9" x 30.5" x 8.5" / 36.6lb 54.9" **G**LG 28.3" 30.5" 41.0"

Jack Panels (Rear/Side)



*A dongle connector (for RS232) is not included. Please reach and ask LG sales team this before order.

Specifications LV640S (NA)

		43	49	55
DISPLAY	Diagonal Size	42.5"	48.7"	54.8"
	Туре	Direct LED Edge LED		
	Resolution	1,920 x 1,080 (FHD)		
	Dynamic Contrast Ratio	1,000,000:1		
	Static (Panel) Contrast Ratio	1,100:1		
	Brightness	400cd/m²		
	Viewing Angle Degree	178° / 178°		
	Response Time	9		
BROADCASTING SYSTEM	Analog	NTSC		
	Digital	ATSC / VSB / Clear QAM		
VIDEO	Picture Engine	XD Engine		
	Real Cinema 24p (3:3 Pull down)	•		
	Aspect Ratio	• 6 modes (16:9, Just scan, Set by program, 4:3, Zoom, Cinema zoom1)		
AUDIO	Audio Output / Speaker System	10W + 10W / 2.0 ch		
	Sound Mode	• 6 modes (Standard, News, Music, Cinema, Sport, Game)		
	Clear Voice	•		
SMART FEATURES	Smart UX	webOS 3.5, Commercial Smart Home, Web Browser, Pre-loaded YouTube Apps, Magic Remote (Optional)		
	Connectivity	SoftAP, WiFi, ScreenShare (Miracast), DIAL, Bluetooth Sound Sync		
HOSPITALITY FEA	TURES		Screen / Video, Insert Image, External Spea	
GENERAL FEATURES	Installation	Content Manager, Group Manager, Crestron Connected® Certification, RTC (Real Time Clock), NTP sync timer USB Cloning		
	Management	WOL (Wake on LAN), SNMP (Simple Network Management Protocol),		
	Setting Option	Self Diagnosis via USB, Multi IR Code, HDMI-CEC Auto Off/Sleep Timer, Smart Energy Saving, Motion Eye care		
	USB	Moving Picture Playback (.asf, .wmv, .avi, .mp4, .m4v, .mov, .3gp, .3g2, .mkv, .mpg, .mpeg, .dat, etc.),		
LG SOFTWARE		Picture (jpeg, jpg, jpe, BMP, PNG), Audio Codec (.mp3, .wav, .OGG, .WMA, .flac)		
COMPATIBILITY		LG Simple Editor		
INTERFACE	Side	HDMI In, USB (2) RF, AV In, Component In (RCA5), Optical Digital Audio Out, HDMI Input (2), RGB In,		
	Rear	PC Audio Input (Sharing with Component Audio), RS-232C, RJ45 (Ethernet), External Speaker, Debug (Service)		
DIMENSION	Vesa	200 x 200 (mm)	300 x 30	00 (mm)
	W x H x D / weight (with stand)	38.3" x 24.6" x 8.7" / 20.5lb	43.6" x 27.6" x 9.3" / 25.2lb	48.9" x 30.5" x 8.5" / 36.6lb
	W x H x D / weight (without stand)	38.3" x 22.5" x 2.8" / 20.3lb	43.6" x 25.4" x 2.8" / 24.9lb	48.9" x 28.3" x 1.6" / 35.9lb
	W x H x D / weight (Packing)	41.7" x 26.0" x 6.0" / 24.9lb	47.0" x 30.3" x 6.2" / 29.8lb	53.5" x 32.9" x 6.0" / 47.0lb
POWER (Unit : Watts)	Voltage, Hz	100-240V, 50/60Hz		
	Typical	38	42	49
	Stand-by	< 0.5		
STANDARD APPROVAL	Safety	UL		
	Environment	FCC		
	ETC	RoHS, UL, NOM, ENERGY STAR® Qualified		

*CMS and remote control are available with SuperSign Lite.

Download LG Commercial Display Mobile App





 $\begin{tabular}{ll} \textbf{Learn more} & www.LG.com/us/commercial \\ \begin{tabular}{ll} \textbf{You} \hline \textbf{Tube} \\ \end{tabular} & youtube.com/c/LGECommercialDisplay \\ \end{tabular}$

